



SC

UNEP/POPS/COP.8/INF/19

Distr.: General 22 March 2017 English only



Stockholm Convention on Persistent Organic Pollutants

Conference of the Parties to the Stockholm Convention on Persistent Organic Pollutants Eighth meeting

Geneva, 24 April–5 May 2017 Item 5 (d) of the provisional agenda*

Matters related to the implementation of the Convention: implementation plans

Draft guidance on preparing inventories of polychlorinated naphthalenes

Note by the Secretariat

As referred to in the note by the Secretariat on implementation plans (UNEP/POPS/COP.8/11), the draft guidance on preparing inventories of polychlorinated naphthalenes is set out in the annex to the present note. The present note, including its annex, has not been formally edited.

290317

^{*} UNEP/POPS/COP.8/1.

Annex

Draft guidance on preparing inventories of polychlorinated naphthalenes (PCNs)

Draft March 2017

Disclaimer

The designations employed and the presentations in this guidance document are possible options, based on expert judgment, for the purpose of providing assistance to Parties in undertaking inventories of polychlorinated naphthalenes, in its identification and substitution, in order to develop, revise and update national implementation plans under the Stockholm Convention. The Secretariat of the Stockholm Convention, UNEP or contributory organizations or individuals cannot be liable for misuse of the information contained in it. While reasonable efforts have been made to ensure that the contents of this publication is factually correct and properly referenced, the Secretariats of the Basel, Rotterdam and Stockholm Conventions, UNEP, FAO or the UN do not accept responsibility for the accuracy or completeness of the contents and shall not be liable for any loss or damage that may be occasioned, directly or indirectly, through the use of, or reliance on, the contents of this publication, including its translation into languages other than English. If there is any inconsistency or conflict between the information contained in this non-binding guidance document and the Stockholm Convention on POPs, the text of the Convention takes precedence.

Table of contents

1.	Introduction	8
	 1.1. Polychlorinated naphthalenes (PCNs) under the Stockholm Convention 1.2. Purpose of the guidance	
2.	Background information on PCNs	11
	 2.1. Characteristics of PCNs. 2.2. Production of PCNs. 2.3. Uses of PCNs. 2.4. PCN in products, stockpiles and wastes. 2.5. Sites potentially contaminated by PCNs. 	12 15 18
3.	How to conduct an PCN inventory	20
	3.1. Step by step approach for planning and conducting an inventory 3.2. Integrated approach of PCN/POPs inventory development 3.3. Planning the inventory (Step 1) 3.3.1. Establish a national inventory team 3.3.2. Identify key stakeholders 3.3.3. Define the scope of the inventory 3.4. Choosing data collection methodologies (Step 2) 3.4.1. Tiered approach Tier I: Initial assessment Tier II: (Preliminary) Inventory Tier III: In-depth inventory 3.4.2. Indicative, qualitative and quantitative methodologies 3.5. Collecting and compiling data from key sectors (Step 3) 3.6. Managing and evaluating the data (Step 4) 3.6.1. Data management 3.6.2. Mechanism for evaluation of the inventory 3.7. Preparing the inventory report (Step 5)	2122232425262626272828
4.	Inventory of PCNs in production and import/export	
	4.1. Production of PCNs (former and current production) 4.2. Import and export of PCNs 4.2.1. Import and export of PCNs for exempted use 4.2.2. Import and export of PCNs in products and articles 4.2.3. Import and export of PCNs in wastes	30 30
5.	Inventory of PCN stocks in closed applications	33
	5.1. PCNs in capacitors and transformers 5.2. PCNs in hydraulic fluids	
6.	Inventory of PCN stocks in open applications	
	 6.1. PCNs and other POPs in cables 6.2. PCNs and PCBs in paints 6.3. PCNs and PCBs in sealants/caulks and putty 6.4. PCNs in chloroprene rubber 6.5. PCNs in wood preservatives 	35 37

	6.6.	PCNs in open applications not considered of contemporary relevance	
		.1. PCNs in oils in open applications	
		.2. PCNs in papers	
		.3. PCNs in textiles	
		.4. PCNs in battery separators	
	0.0	.5. PCNs in specific military use	40
7.	Invent	ory of unintentionally produced PCNs	41
	7.1.	Background and link to UNEP Toolkit	41
	7.2.	Unintentional PCNs in industrial PCB mixtures	41
	7.3.	Unintentional PCNs in the production of chlorinated solvents	41
	7.4.	Unintentional PCNs in the production of chlorinated paraffins	
	7.5.	Unintentional PCNs in the production of chlorine	
	7.6.	Unintentional PCNs in thermal processes	43
8.	Invent	ory of sites contaminated by PCNs	45
	8.1.	Scope and background information	45
	8.2.	Step 1: Planning the inventory	45
	8.3.	Steps 2 and 3: Choosing data collection methodologies and collecting data	46
		.1. Tier I: Initial assessment of sites potentially contaminated with PCNs2. Tier II: (Preliminary) Inventory of sites potentially contaminated by	
	PC	Ns	49
	8.3	.3. Tier III: In depth inventory of potentially PCN contaminated sites	51
	8.4.	Step 4: Managing and evaluating data	
	8.5.	Step 5: Reporting	52
RE	FEREN	CE	54
ΑN		QUESTIONNAIRE for compiling information on the current and former production of polychlorinated naphthalenes (PCNs)	61
AN	ĺ	QUESTIONNAIRE for compiling information on the former use of polychlorinated naphthalenes (PCNs) and polychlorinated biphenyls (PCBs) in open applications	
ΔN	INEX 3.	Inventory Form for PCB Equipment (transformers, capacitors, etc.)	74

UNEP/POPS/COP.8/INF/19

List of Tables

Table 2-1: Names and CAS numbers for PCNs homologue groups (NICNAS 2002)11
Table 2-2: Selected physical and chemical properties (UNEP 2013 based on IPCS 2001) 12
Table 2-3: Trade names, composition and manufacturers of technical PCN mixtures* (IPCS 2001) 14
Table 2-4: Former PCN uses in closed and open applications 16
Table 2-5: Concentration of PCNs (or PCBs)* in some open application and some waste fractions 16
Table 2-6: PCN levels in environmental matrices impacted and not impacted by industrial sources 19
Table 3-1: Sectors and stakeholders involved in the life-cycle of PCNs (and PCBs) 22
Table 4-1: Basel Convention waste categories that might contain or be contaminated with PCNs 32
Table 7-1: Estimated unintentional production of PCNs from technical PCB mixtures 41
Table 7-2: Preliminary emission factors of unintentionally PCNs from some measured sources 43
Table 8-1: Potential PCN-contaminated sites along the life cycle of PCNs 49
List of Figures
Figure 2-1: General structure of polychlorinated naphthalenes (PCNs)
Figure 3-1: Overview of the national PCNs inventory development process
Figure 3-2: The tiered approach to the inventory of PCNs

Abbreviations and acronyms

AMAP Arctic Monitoring and Assessment Programme

ASR Automotive shredder residues
CSO Civil society organisation
DDT Dichlordiphenyltrichlorethan
Di-CNs Dichlorinated naphthalenes
DSI Detailed site investigation
ECD Electron Capture Detector

ESM Environmentally Sound Management

GC Gas chromatography
HBCD Hexabromocyclododecane
HCBD Hexachlorobutadiene
HCH Hexachlorocyclohexane
Hepta-CNs Heptachlorinated naphthalenes
Hexa-CNs Hexachlorinated naphthalenes

IISD International Institute for Sustainable Development IPCS International Programme on Chemical Safety

Mono-CNs Monochlorinated naphthalenes

MS Mass spectrometer

Octa-CN Octachlorinated naphthalene
Octa-FN Octafluorinated naphthalene
PAHs Polyaromatic hydrocarbons
PBBs Polybrominated biphenyls
PBDEs Polybrominated diphenyl ethers

PCBs Polychlorinated biphenyls

PCDDs Polychlorinated dibenzo-p-dioxins
PCDFs Polychlorinated dibenzofurans
PCNs Polychlorinated naphthalenes

PCP Pentachlorophenol

PCP-Na Sodium salt of pentachlorophenol

PCTs Polychlorinated terphenyls
PCBz Polychlorinated benzenes
Penta-CNs Pentachlorinated naphthalenes
PFNs Polyfluorinated naphthalenes
PFOS Perfluorooctane sulfonic acid
POPs Persistent Organic Pollutants
PSI Preliminary site investigation

RDF Refuse derived fuel

SCCPs Short chain chlorinated paraffins
Tri-CNs Trichlorinated naphthalenes
Tetra-CNs Tetrachlorinated naphthalenes

UNECE United Nations Economic Commission for Europe

UNEP United Nation Environment Program

USEPA United States Environmental Protection Agency
UNIDO United Nation Industrial Development Organisation

1. Introduction

1.1. Polychlorinated naphthalenes (PCNs) under the Stockholm Convention

In May 2015, by decision SC-7/14, the Conference of the Parties to the Stockholm Convention on Persistent Organic Pollutants (POPs) amended Annex A to the Convention to list therein polychlorinated naphthalenes¹ (dichlorinated naphthalenes, trichlorinated naphthalenes, tetrachlorinated naphthalenes, pentachlorinated naphthalenes, hexachlorinated naphthalenes, heptachlorinated naphthalenes, octachlorinated naphthalene, hereinafter collectively referred to as PCNs) with specific exemptions for production of those chemicals as intermediates in production of polyfluorinated naphthalenes, including octafluoronaphthalene, and the use of those chemicals for the production of polyfluorinated naphthalenes, including octafluoronaphthalene. By the same decision, the Conference of the Parties amended Annex C to the Convention to list PCNs therein.

On 15 December 2015, pursuant to paragraph 4 of Article 21 of the Convention, the amendments were communicated by the depositary to all Parties. On 15 December 2016, one year after the date of communication by the depository, the amendments listing PCNs in Annexes A and C to the Convention entered into force for most Parties².

Like all POPs, the listed PCNs¹ have toxic properties, resist degradation, and bio-accumulate in fatty tissues. They are transported through air, water and migratory species, across international boundaries and deposited far from their place of release, where they accumulate in terrestrial and aquatic ecosystems.

Parties to the Convention for which the amendments enter into force have to meet the obligations under the Convention leading to the elimination of PCNs.

Since the main use of PCNs were practically identical to the uses of polychlorinated biphenyls (PCBs) both in closed and open applications, the inventory of PCNs should be linked or combined with the PCB inventory.

1.2. Purpose of the guidance

Under Article 7, Parties are required to develop and endeavour to implement a plan for the implementation of their obligations under the Convention. National implementation plans (NIP) have to be updated with information on how Parties, for which the amendments have entered in force, will address obligations arising from amendments to Annexes A, B and/or C to the Convention to list new chemicals, in accordance with decision SC-1/12.

Under Article 15, Parties are required to report to the Conference of the Parties on the measures it has taken to implement the provisions of the Convention and on the effectiveness of such measures in meeting the objectives of the Convention.

To develop effective strategies for the elimination of PCNs and the environmentally sound management of products, stockpiles and wastes containing PCNs, Parties need to acquire a sound understanding of their national situation concerning these chemicals. Such information can be obtained through an inventory of PCNs. The establishment of inventories is thus one of the important phases in the development of NIPs (decision SC-2/7).

In addition, the information obtained through the establishment of the inventory of PCNs could be reported pursuant to Article 15 reporting for the 2018 cycle and thereafter.

8

¹ Monochlorinated naphthalenes (Mono-CNs) are not listed in the Convention.

² Amendments shall not enter into force for those Parties that have submitted a notification pursuant to the provisions of paragraph 3(b) of Article 22 of the Stockholm Convention. Also, in accordance with paragraph 4 of Article 22, the amendment will not enter into force with respect to any Party that has made a declaration regarding the amendment to the Annexes in accordance with paragraph 4 of Article 25. Such Parties shall deposit their instruments of ratification regarding the amendment, in which case the amendment shall enter into force for the Party on the ninetieth (90) day after the date of deposit with the Depositary.

The objective of this document is to provide Parties with guidance on the establishment of inventories of the PCNs. The document should be used by national focal points of the Convention and those involved in the process for NIP review and update, in particular the task teams responsible for establishing the inventory. The document and inventory will also be of interest to other stakeholders concerned with the elimination of PCNs.

Article 6, paragraph 1 (a), of the Stockholm Convention requires each Party to develop appropriate strategies for the identification of products and articles in use and wastes consisting of, containing or contaminated with POPs. The identification of PCNs wastes is the starting point for their effective environmentally sound management.

This document can be used in conjunction with documents developed under the Basel convention which provide guidance on the development of identifications strategies and inventories in relation to POPs wastes and in particular PCNs wastes:

- General technical guidelines on the environmentally sound management of wastes consisting of, containing or contaminated with persistent organic pollutants (UNEP 2017a)
- Technical guidelines on the environmentally sound management of wastes consisting of, containing or contaminated with polychlorinated biphenyls, polychlorinated terphenyls, polychlorinated naphthalenes or polybrominated biphenyls including hexabromobiphenyl (UNEP 2017b)
- Methodological guide for the development of inventories of hazardous wastes and other wastes under the Basel Convention (UNEP 2015c).

1.3. Objectives of the inventory

The main objective of the inventory is to obtain information needed for the implementation of their obligations under the Stockholm Convention. More specifically, the objectives are to:

- Establish the country baseline with respect to PCNs production, use, stockpile and disposal;
- Provide the basis for development of a strategy in the NIP (i.e. identify the economic sectors that should be prioritized and the type of actions required for those sectors);
- Report to the Conference of the Parties to the Stockholm Convention on progress made to eliminate PCNs through national reporting;
- Identify the need to apply for the specific exemptions provided by the Convention by notifying the Secretariat;
- Identify areas where financial or technical support are needed (when resources are limited, to fill the gaps in the inventory/fulfil the obligations of the Convention).

The information obtained about PCNs through the inventory could consider the following:

- Past and current production at national level;
- Import and export of PCNs and PCN containing products and articles at the national level;
- Past use of PCNs in manufacturing in closed and open applications;
- Past use of PCN containing products;
- PCNs in products, stocks and wastes;
- Recycling practices of PCN containing products;
- Disposal practices for production residues and products and articles containing PCNs when they become wastes;
- Import/export of wastes containing or contaminated by PCNs;
- Sites potentially contaminated by PCNs;
- Alternatives to PCNs currently used in production of closed/open applications.

Information collected on the above will provide broader understanding of the sources of PCNs, the scope of their impacts and the risks that they pose to human health and the environment in a country. The information is important for Parties to evaluate whether they comply with obligations under the Convention regarding PCNs and identify areas where they need to develop effective strategies and action plans for managing those POPs in order to meet the obligations. Information collected as part of the inventory will also provide a valuable basis for Parties to report to the Conference of the Parties on measures taken to implement the provisions of the Convention and the effectiveness of such measures (reporting under Article 15).

The inventory process is usually iterative. In establishing the inventory of PCNs for the first time, Parties will also identify resources and technical capacity needed to further improve the accuracy of the inventory.

1.4. Structure of the guidance

The guidance has eight chapters and three annexes as follows:

- **Chapter 1:** Outlines the purpose of the guidance and the major objectives for undertaking an inventory;
- Chapter 2: Provides necessary background information on PCNs for undertaking the inventory;
- **Chapter 3:** Outlines the five main steps involved in conducting a general inventory of PCNs. It also provides an overview of considerations that are important for planning the inventory and defining its scope;
- Chapter 4: Provides guidance on inventory of PCNs in production and import/export;
- Chapter 5: Provides guidance on developing an inventory of PCNs in closed applications;
- Chapter 6: Provides guidance on developing an inventory of PCNs in open applications;
- **Chapter 7:** Provides background information on unintentionally produced PCNs and the link to the UNEP Toolkit for Identification and Quantification of Releases of Dioxins, Furans and Other Unintentional POPs:
- **Chapter 8:** Provides guidance on developing an inventory of sites potentially contaminated by PCNs;
- **Annex 1:** Contains a questionnaire for compiling information on the current and former production of PCNs;
- **Annex 2:** Contains a questionnaire for compiling information on the former use of PCNs and PCBs in open applications:
- **Annex 3:** Contains the link to the UNEP inventory questionnaire for PCBs in transformers, capacitors and other equipment which can be used in a similar way for PCN containing equipment.

The key design and content features of this guidance are:

Step by step approach: The guidance is designed to provide a clear step-by-step and a tiered approach that can be followed and implemented by a wide variety of users. A five-step approach is provided for the overall inventory from the planning stage to preparation of the inventory report (see chapter 3). The tiered approach provides the opportunity to countries with different capacities to develop an inventory. More detailed and specific guidance on stakeholders, data collection and other information for key sectors can be found in chapters 5 to 7.

Questionnaires and reporting format: Questionnaires are provided to support the gathering of information from current and former producers (Annex 1) and to gather information from former users and producers of PCN containing products (Annex 2) and equipment containing PCNs/PCBs (Annex 3).

No specific reporting format is suggested in this inventory guidance to keep it flexible for the wide range of former uses. However it is recommended to report the volumes of PCNs in closed applications (transformers and condensers and related oils) in a similar manner as for PCBs (see chapter 5).

2. Background information on PCNs

2.1. Characteristics of PCNs

Polychlorinated naphthalenes (PCNs) comprise of 75 possible congeners in eight homologue groups, as listed in Table 2-1, with one to eight chlorine atoms substituted around the planar aromatic naphthalene molecule. The basic structure of the PCNs is shown in Figure 2-1 and has the molecular formula $C_{10}H_{8-n}Cl_n$, where n=1-8.

The homologue groups listed in the Stockholm Convention and considered in this inventory are dichlorinated naphthalenes (di-CNs), trichlorinated naphthalenes (tri-CNs), tetrachlorinated naphthalenes (tetra-CNs), pentachlorinated naphthalenes (penta-CNs), hexachlorinated naphthalenes (hexa-CNs), heptachlorinated naphthalenes (hepta-CNs), and octachlorinated naphthalene (octa-CN). Mono-CNs are not listed in the Stockholm Convention. Almost all congeners have actually been found in commercial formulations (Noma et al. 2004). All 75 PCN congeners and 8 homologues have different CAS numbers and molecular formula (see Table 2-1). They are structurally similar to polychlorinated biphenyls (PCBs), which are listed in Annex A and C to the Convention.

Physical-chemical properties vary considerably due to the degree of chlorine substitution. The physical state ranges from thin liquids to hard waxes. Tri- through octa-CNs are very lipophilic with high log K_{ow} (>5) and their water solubility and vapour pressure decrease with the degree of chlorination (see Table 2-2).

Although two publications on the WHO Toxic Equivalency Factor (TEF) schemes recommend to include certain PCNs, no TEFs have been proposed through the WHO experts so far (van den Berg et al. 2006; 2013).

Table 2-1: Names and CAS numbers for PCNs homologue groups (NICNAS 2002)

PCNs name	CAS number	Molecular formula
(Monochloronaphthalene) ³	25586-43-0	C ₁₀ H ₇ CI
Dichloronaphthalene	28699-88-9	C ₁₀ H ₆ Cl ₂
Trichloronaphthalene	1321-65-9	C ₁₀ H ₅ Cl ₃
Tetrachloronaphthalene	1335-88-2	C ₁₀ H ₄ Cl ₄
Pentachloronaphthalene	1321-64-8	C ₁₀ H ₃ CI ₅
Hexachloronaphthalene	1335-87-1	C ₁₀ H ₂ CI ₆
Heptachloronaphthalene	32241-08-0	C ₁₀ HCl ₇
Octachloronaphthalene	2234-13-1	C ₁₀ Cl ₈

_

³ Not listed in Annex A to the Stockholm Convention.

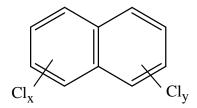


Figure 2-1: General structure of polychlorinated naphthalenes (PCNs)

Table 2-2: Selected physical and chemical properties (UNEP 2013 based on IPCS 2001)

Congene rs	Molecula r weight (g/mol)	Solubilit y (µg/L) ^a	Vapour pressure (Pa) ^b (sub- cooled liquid, 25°C)	Henry's law constant (Pa·m³/ mol, 25°C)°	Log _d K _{ow}	Log K _{oa} °	Log K _{aw} ^e	Melting point (°C)	Boiling point (°C)
Di-CNs	197.00	137–862 (2713)	0.198– 0.352	3.7–29.2	4.2–4.9	6.55 to 7.02	-2.83 to - 1.98	37–138	287–298
Tri-CNs	231.50	16.7–65 (709)	0.0678– 0.114	1.11– 51.2	5.1–5.6	7.19 to 7.94	-3.35 to - 2.01	68–133	274*
Tetra- CNs	266.00	3.7–8.3 (177)	0.0108– 0.0415	0.9–40.7	5.8–6.4	7.88 to 8.79	-3.54 to - 2.02	111– 198	Unknow n
Penta- CNs	300.40	7.30 (44)	0.00275– 0.00789	0.5–12.5	6.8 - 7.0	8.79 to 9.40	-3.73 to -2.3	147– 171	313*
Hexa- CNs	335.00	0.11* (11)	0.00157- 0.000734	0.3–2.3	7.5 - 7.7	9.62 to 10.17	-4.13 to - 3.04	194	331*
Hepta- CNs	369.50	0.04* (2.60)	2.78 x 10-4, 2.46 x 10-4	0.1–0.2	8.2	10.68 to 10.81	-4.34 to - 4.11	194	348*
Octa-CN	404.00	0.08 (0.63)	1.5 x 10-6	0.02	6.42– 8.50	11.64	-5.21	198	365*

^{*}Estimated value, using methodologies laid out in Lyman et al. (1982).

2.2. Production of PCNs

PCNs were produced for technical use during the first decade of the 20th century, e.g. as dielectrics, for flame proofing or for the protection of paper and fabrics (Hayward 1998).

In the US, the largest volume of PCN containing products were called Halowax produced by Halowax company. In Europe the largest volume products were called Nibren waxes, made in Germany by Bayer. Other European PCN trade names included Seekay (UK, from ICI Runcorn), Clonacire (France), Cerifal (Italy) and Woskol (Poland).

Commercial mixtures and trade names and respective major homologues are listed in Table 2-3. Trade names of products from the producers in different countries have been compiled from different publications (Falandysz, 1998; Jakobsson and Asplund, 2000; UNEP 2013; UNEP 2016):

- Basileum (Germany);
- Cerifal (Italy);
- Chlonacire wax (France);
- Halowax (United States of America);
- Hodogaya Amber wax (Japan);
- Nankai wax (Japan);

a) Values outside of brackets were experimentally determined by aqueous saturation method (Opperhuizen et al. 1985) for the solid congeners; values in brackets are predicted using WSKOWWIN 2000.

b) Source: Lei et al. (1999). c) Values obtained from Puzyn and Falandysz (2007).

d) Measured Kow sources: Opperhuizen (1987), Opperhuizen et al. (1985), Bruggeman et al. (1982)), Lei et al. (2000)

e) estimates from Puzyn et al. (2009)

- Nibren wax (Germany); N-Oil, N-Wax (United States of America); Perna wax (Germany); Seekay wax (United Kingdom);

- Tokyo ohka wax (Japan);
 Woskol: Zakady Azotowe (Poland).

Table 2-3: Trade names, composition and manufacturers of technical PCN mixtures* (IPCS 2001).

Trade name		Approximate composition	Manufacturer
Halowax	1031	mono-diCN (22% CI)	Koppers Co Pittsburg,
	1000	mono-diCN (26% CI)	PA, USA
	1001	di-penta (50% CI)	
	1099	di-pentaCN (52% CI)	
	1013	tri-pentaCN (56% CI)	
	1014	tetra-hexaCN (62% CI)	
	1051	hepta-octaCN (70% CI)	
Basileum	SP-70	mono-diCN (80% PCN)	Desowag-Bayer, Germany
Nibren wax	D88	(50% CI, estimated from melting point)	Bayer Leverkusen, Germany, formerly I.G. Farbenindustrie
	D116 N	(50% CI, estimated from melting point)	
	D130	(60% CI, estimated from melting point)	
Seekay wax	R68	(46.5% CI)	ICI Runcorn, Great Britain
	R93	(50% CI)	
	R123	(56.6% CI)	
	R700	(43% CI)	
	RC93	(50% CI)	
	RC123	(56.5% CI)	
Clonacire wax	95	(50% CI, estimated from melting point)	Prodelec, Paris, France
	115		
	130		

^{*}Mono-CNs are not listed as POPs in the Stockholm Convention. Mono-CN products might however contain higher chlorinated PCNs listed in the Convention.

There may be other trade names for PCN commercial mixtures (UNEP 2013). In former USSR, PCNs or Halowax was produced by Khimprom enterprises, while volumes were not assessed or reported (UNEP 2016).

The PCN production declined after the World War II, when they were gradually substituted by PCBs and for insulation purpose by plastics. Still, PCNs remained high volume chemicals until the 1970s (AMAP, 2004; Jakobsson and Asplund 2000) and have been produced and used until around 2000 (Falandysz et al. 2008; Yamashita et al. 2003; Yamamoto et al. 2016).

Little accurate information on production volumes of PCNs exists. It is estimated that the volume of PCN production never exceeded one tenth of that of PCB production (Beland and Geer 1973). According to Hayward (1998), a total of between 50,000 and 150,000 tonnes of PCNs have been produced in the US from 1910 to 1960 (Hayward 1998). The production of PCNs in the US stopped in the 1980s (UNEP 2013).

In the UK, the production stopped in the mid-1960s, although it was reported that in the 1970s, small amounts of PCNs were still being produced (UNEP 2013).

PCNs were imported to Japan in around 2000 from DuPont Dow Elastomers Ltd. based in the UK (Yamamoto 2016). In Japan, about 5000 t of PCNs were produced between 1940 and 1976 and the production and use of PCNs were banned in 1979 (Japan Ministry of Economy, Trade and Industry 1979). In Germany Bayer produced PCNs until 1983. Still around 300 tonnes of PCNs were used in Germany in 1984, mainly for use as dye intermediates (UNEP 2013).

Estimates for the total global PCN production so far vary between 150,000 tonnes and 400,000 tonnes (AMAP 2004; Brinkman & De Kok 1980). The atmospheric PCN concentrations at numerous locations around the globe are one order of magnitude lower than those of PCBs at identical sites (Lee at al. 2007), which have been produced at a volume of around 1.3 million tonnes (Brevik et al. 2007). Therefore the lower estimated volume of PCN production (around 150,000 tonnes) seems the most realistic estimate for global PCN production.

PCNs are known to have been produced for manufacturing of products until early 2000s where PCN-containing products were still found on the Japanese market (Falandysz et al. 2008; Yamamoto et al 2016; Yamashita et al. 2003).

The PCN production is assumed to have ended (UNEP 2012, 2013) with the exception of production of PCNs as intermediate for the production of polyfluorinated naphthalenes (PFNs) listed as specific exemptions under the Convention (UN Secretary General 2015), for which Russia emphasized the relevance in particular for octafluoronaphthalene (Octa-FN) production (IISD 2015; UNEP 2015a). The amount of PCN production for this purpose is unknown. It is also not known which countries are producing and using PCNs for such productions.

PCNs are used for laboratory and analytical purposes. Reports from Japan have suggested that PCN formulations for laboratory use and research may have been imported from suppliers in Canada and UK in the late 1990s (Yamashita et al. 2003, Falandysz 2003 in Santillo and Johnston 2004). A recent study by Chinese authors states that there is no information about the production of technical PCN formulations in China (Pan et al. 2011); however a small quantity of production (not specified) of octa-CN for scientific purposes was reported for Jiangsu province recently (China 2011).

2.3. Uses of PCNs

PCNs have been used mainly for their chemical inertness, including low flammability, their electrical insulating properties and recalcitrance including resistance to biodegradation and biocidal function. PCNs share these properties and their scope of application with the PCBs, with which they were gradually replaced after World War II (Hayward 1998). An overview of former uses of PCNs is given in Table 2-4 and concentrations in some open applications in Table 2-5.

The uses include industrial and consumer applications in closed and open applications. PCNs were often used for the same applications as PCBs because of their structural similarity.

PCNs were mainly used between 1920 and 1960, but remained high volume chemicals until the 1970s (AMAP 2004; Jakobsson and Asplund, 2000; UNEP 2013). PCNs have been used in products until early 2000 (Yamashita et al. 2003; Yamamoto et al. 2016).

The major uses of PCNs were cable insulation, fluids and impregnate in capacitors/condensers, wood preservation, as additive in paints and dye carriers, feedstock for dye, and production engine oils, (UNECE 2007). PCNs were also used in transformer fluids (Jakobsson and Asplund, 2000).

The use of PCNs as wood preservatives was popular in the 1940s and 1950s with higher chlorinated congeners (IPCS 2001) and was continued with mainly lower chlorinated PCNs until 1987 (Jacobsson & Asplund 2000).

Other uses include as dipping encapsulating compounds in electronic and automotive applications, temporary binders in paper coating and impregnation, binders for ceramic components, casting materials for alloys, grinding and cutting lubricants, separators in batteries and moisture proofing sealant (NICNAS 2002; Jacobsson & Asplund 2000).

Until the 1980s, PCNs have been used in paints in Europe (Potrykus et al. 2015). In the US, only very small amounts of PCNs (about 15 tonnes/year) were used in 1981, mainly as capacitor dielectrics and refractive index testing oils (IPCS 2001).

After 1980, their use declined considerably. In Europe, the most recent available data on use has been reported for Germany and the Former Yugoslav Republic of Macedonia, where small amounts were used as casting material until 1989 (ESWI 2011; Popp et al. 1993).

The most recent reported application was chloroprene rubber additive until early 2000. Approximately 12.6 t of PCNs were used to produce approximately 259 t of synthetic chloroprene rubber (Neoprene FB) (Japan Ministry of Economy, Trade and Industry, Chemical Council 2002; Yamamoto et al. 2016). Approximately 207 t of Neoprene FB was exported and the rest was used for the production of Neoprene FB products such as rubber belts and sealants (Yamamoto et al. 2016). In 2002, it was also found that Sumitomo 3M Co. Ltd. had imported approximately 54 t of

rubber compound made from Neoprene FB from Canada starting in 1995 and used it to manufacture aerosol adhesives (Yamamoto et al. 2016). The total amount of product was reported to be more than 210,000 cans of aerosol adhesives. The Japanese Government directed manufacturers to stop shipping and to recall the products containing PCNs (Yamamoto et al. 2016).

Some use of PCNs has been reported for military purposes such as fog ammunition (Generalstab Schweizer Armee 1945) and inert artillery and mortar projectiles (Hewitt et al. 2011; Clausen et al. 2004; Falandysz 1998).

Table 2-4: Former PCN uses in closed and open applications

Sector	Application
Transformers and	Capacitor impregnates (Jacobsson & Asplund 2000)
Capacitors	Transformer and capacitor fluids (UNECE 2007; IPCS 2000)
Batteries	Separator in storage batteries (Jacobsson & Asplund 2000)
Plastics and cables	Cable covering compositions (Jacobsson & Asplund 2000)
	Additive in plastic (Jakobsson & Asplund 2000)
	Intermediate for polymers and as flame-retardants in plastics
	(Crookes and Howe 1993; Jacobsson and Asplund 2000]
Rubber	Additive in Neoprene and possibly other chloroprene with use in
	printer belts (Yamashita et al. 2003; Yamamoto et al. 2016)
Sealants	Water proof sealants (NICNAS 2002)
Paints, lacquers, dyes/dye	In anti-corrosion/underwater paints and lacquers (Jacobsson and
carrying agents	Asplund 2000)
	Raw material/feedstock dye carriers (IPCS 2001; UNEP 2016)
Wood preservative /	Impregnation of wood (IPCS 2001; Jakobsson & Asplund 2000)
fungicide	
Textile and paper industry	Coating/impregnation of paper and textiles for water proofing (Van)
	de Plassche and Schwegler 2002, Jakobsson & Asplund 2000)
	Binders in paper coating and impregnation (NICNAS 2002)
Oil additives and lubricants	Additives in oils for lubrication in gear and machinery (Jakobsson &
	Asplund 2000; US Department of Agriculture 1954)
	Oils in mining sector (Popp et al. 1997)
	Cutting oils (Jakobsson and Asplund 2000)
	Engine oil additive (Van de Plassche and Schwegler 2002) Control of the
A AVIV	Refracting index testing oils (Van de Plassche, Schwegler 2002)
Military use	Fogg ammunition; smoke grenades (Generalstab Schweizer Armee 1945; EMPA 2006).
	• Inert artillery and mortar projectiles (Hewitt et al. 2011; Clausen et al. 2004; Falandysz 1998)
	Paper filter for gas masks in WW1 (Howard 1998)
	Paints for ships (Redfield et al. 1952) and possibly other metal
	surfaces of military vehicles/equipment.

Table 2-5: Concentration of PCNs (or PCBs)* in selected application and some waste fractions

Product/sample (POPs measured)	Level of PCN or PCB content (mg/kg)	References
Neoprene rubber (PCN)	36,000 – 45,000	Yamamoto et al. 2005
		Yamashita et al. 2003
Rubber coated plastic (PCN)	1000	Yamashita et al. 2003
Rubber belt for printers (PCN)	41 to 2000 (3/21)	Yamamoto et al. 2005
Rubber belt for printers (PCN)	0.001 – 0.1 (17/21)	Yamamoto et al. 2005
Aerosol adhesives (PCN)	1150 – 1200	Yamashita et al. 2003
Sealants (PCB)*	28,000 – 224,000	Kohler et al. 2003; Behnisch

Product/sample (POPs measured)	Level of PCN or PCB content (mg/kg)	References
		1997
Paints (PCB)*	30,000 – 160,000	Zennegg et al 2014; Weber et al 2015
Cable sheathing and coating (PCB)	30,000 to 200,000	Mueller 2017
Cables coatings in recycling (PCB)*	10 – 325	Lehnik-Habrink et al. (2005)
Automotive shredder residue (PCN)	0.026 - 0.040	Yamamoto et al. 2005
Refused derive fuel (PCN)	0.011 – 0.086	Yamamoto et al. 2005
PCN (technical mixture)	930,000 - 1,000,000	Yamashita et al. 2003
Transformer oils (Askarel PCB)*	ca. 600,000**	Mueller 2017
Contaminated transformer oil (PCB)*	50 – 100,000	Mueller 2017
Capacitor/condensers (PCB)*	ca. 600,000**	Mueller 2017
Transformer oils (unintentional PCNs)	1000 – 9000	Yamashita et al. 2000
Automotive shredder residue (PCNs)	0.026 - 0.040	Yamamoto et al. 2005
Refused derive fuel (PCNs)	0.011 – 0.086	Yamamoto et al. 2005

^{*}For these applications only PCB data were available. Due to the use in the same application and similar chemical properties, the levels of PCB use might reflect levels if PCN was/are used. **The PCBs are normally mixed with ca. 300,000 mg/kg PCBz.

For the above mentioned uses (Table 2-4 and 2-5) mainly the tri- to octa-CNs were used in different mixtures. Mono-CNs⁴ and mixtures of mono- and di-CNs have been used for chemical-resistant gauge fluids and instrument seals, as heat exchange fluids, as high boiling specialty solvents, for colour dispersions, as engine crankcase additives, and as ingredients in motor tune-up compounds. Mono-CNs have also been used as raw materials for dyes.

The European Chemicals Agency (ECHA) classification and labelling (C&L) inventory indicates that there are notifiers for a limited number of specific PCN congeners ⁵ (PCN congeners 1, 2, 5, 9, 27 and 75). Specific congeners are listed in the ECHA inventory of pre-registered substances (PCN congeners 1 to 5, 7 to 12, and 75 with envisaged registration deadlines in 2010 or 2013). So far, no registration has been submitted to ECHA. This suggests that there are no EU companies which produce or import PCNs in high volumes. The entries in the C&L inventory and the fact that pre-registrations have been submitted to ECHA at least indicates that PCNs are of certain interest for EU companies, although pre-registrations could also have been submitted due to strategic reasons instead of real registration obligations (UNEP 2013).

Similarly to other POPs (Secretariat of the Stockholm Convention 2012a,b), Halowax can still be purchased via internet. For example, octa-CN (Halowax 1051) are offered from at least 27 suppliers. However it has not been assessed which of these suppliers provide analytical standards and whether there is still trade with PCNs for industrial use. Trade amounts available for sale are not known.

PCBs have also been used in most of these former PCN applications. In some cases PCBs have substituted PCNs where high toxicity had been discovered in the 1940s or 1950s (e.g. US Ministry of agriculture 1954). On the other hand PCNs have been used in paints until 1980s (e.g. by Bayer; Potrykus et al. 2015) where they have partly replaced PCBs which have been largely phased out from such open applications in the early 1970s. For chloroprene rubber, PCNs have been used until 2000 and have therefore been used for a longer period than PCBs.

⁴ Mono-CNs are not listed as POPs in the Stockholm Convention.

⁵ http://echa.europa.eu/web/guest

A third organochlorine chemical group which has been used and has substituted PCNs and PCBs in most open applications are the chlorinated paraffins (CPs). Short chain chlorinated paraffins (SCCPs) are recommended for listing in Annex A to the Stockholm Convention (UNEP 2016).

2.4. PCN in products, stockpiles and wastes

In most applications PCNs have not been produced or used for over 30 years. For the applications with short lifetime like textiles, papers, lubricants, cutting oils or grease, it can be assumed that the bulk of PCN-containing products has already been disposed of (Santillo and Johnston 2004, Potrykus et al. 2015).

For some applications with long-term use like painted ships or bridges (see Brinkmann and Reymer 1976) it is possible that a certain proportion of PCNs is still in products built decades ago. Capacitors and transformers or sealants in buildings have a long life span and might still be in use or in stock. Information on the estimated quantities of such long-term uses is not sufficient (ESWI 2011).

Traces of PCNs are contained in commercial PCBs (0.01–0.09%; Falandysz, 1998, Kannan et al., 2000, Yamashita et al., 2000) and are therefore contained in PCB transformers and capacitors. Based on these calculations, overall quantities of PCNs contained in PCB-containing fluids is estimated between 100–169 tonnes (UNEP 2012).

Applications which have been more recently used, such as chloroprene rubber, sealants or adhesives (Yamamoto et al. 2016) might still be in use in products or in stock and may enter current/future waste flows.

A preliminary monitoring of PCNs in wastes has been conducted in Japan in 2005 (Yamamoto et al. 2005). The Neoprene FB samples contained a high level of PCN of 36,000 mg/kg while the rubber printer belts contained a lower level with maximum of 97-2000 mg/kg (Yamamoto et al. 2005) (Table 2-5). The other 19 printer belts and other rubber products were below the provisional low POP content value of [10 mg/kg or 50 mg/kg] indicating that those were normal rubber products (Yamamoto et al. 2005; UNEP 2017b). Concentration in refuse derived fuel (RDF) and automotive shredder residues (ASR) ranged from 0.01 – 0.086 mg/kg (Yamamoto et al. 2005; Table 2-5).

For the management of PCN-containing articles, products and wastes, it is important to consider that other POPs, in particular PCBs, have been used in the similar applications such as capacitors, transformers, anti-corrosion paints, sealants and cables among others.

The Open-ended Working Group of the Basel Convention has integrated PCNs into the draft updated technical guidelines on the environmentally sound management of wastes consisting of, containing or contaminated with PCBs, polychlorinated terphenyls (PCTs), or polybrominated biphenyls (PBB) including hexabromobiphenyl (HBB) (UNEP 2017b).

PCNs have also been used in wood treatment together with other POPs (e.g. PCP, DDT, HCH, lindane, mirex, endosulfan). The PCNs in products, stocks and wastes related to this application should be addressed together with those other POPs (see chapter 6.5).

According to category A3180 of Annex VIII to the Basel Convention, wastes containing PCNs are classified as hazardous (TNO 2006b, UNECE 2007; UNEP 2017a). The provisional Basel Convention low POP content threshold for PCNs is [10 mg/kg or 50mg/kg]. The wastes containing PCNs above this concentration should be disposed of in such a way that the POP content is destroyed or irreversibly transformed in accordance with the methods described in the respective Basel technical guidelines (UNEP 2017b).

2.5. Sites potentially contaminated by PCNs

All sites where PCNs have been produced or used, for any of the activities described in chapters 4 to 7 and in chapter 8, could be potentially contaminated with PCNs. High releases and contamination at (former) PCN production sites to air (25–2900 ng/m3) water (up to 5500 ng/l)

and soil (up to 1300 mg/kg) has been reported (USEPA 1977; IPCS 2001) much higher compared to other areas (Table 2-6). This indicates past pollution and possible current contamination at and around PCN production sites. PCN contamination at chloralkali production sites in mg/kg in soils and sediments have been documented (Bavel et al. 1999; Brack et al. 2009; Kannan et al. 1998) (Table 2-6).

For PCBs, more detailed contemporary assessment of former production and use sites have been compiled revealing considerable level of contamination (Donato et al. 2006; Kocan et al. 2001; USEPA 2016) with related exposure to the food chain and of humans in the surrounding environment (Turrio-Baldassarri et al. 2008, 2009; Wimmerova et al. 2015).

Landfills in which wastes containing PCNs have been disposed of can be considered a contaminated site with releases of PCNs in leachates and landfill gas (Environmental Canada 2010).

Users of this inventory guidance can use the information provided in chapter 8 for developing an inventory of sites potentially contaminated by PCNs taking into account the information obtained through the activities described in chapters 4 to 7.

Table 2-6: PCN levels in environmental matrices impacted and not impacted by industrial sources.

Sample matrix	Level of PCN contamination	References
Soil at (former) PCN production site	1300,000 µg/kg	USEPA 1977
Soil at chloralkali plant	7,400 – 18,000 µg/kg	Bavel et al 1999; IPCS 2001
Soil at electric arc furnace	10 μg/kg	Odabasi et al. 2017
Soil (background)	0.003 µg/kg	Odabasi et al. 2017
Sediment at hot spot	100,000	IPCS 2001
Sediment at chloralkali plant	260 – 23,000 μg/kg	Järnberg et al. 1997
		Kannan et al. 1998
Sediment (background)	0.2 μg/kg	IPCS 2001
Sewage sludge (China)	1 – 11 μg/kg	Zhang et al. 2014
Surface water (production site)	up to 5500 ng/l	USEPA 1977
Air at workplace PCN production	14,500,000 ng/m ³	IPCS 2001
Ambient air at PCN production site	25–2900 ng/m ³	USEPA 1977
Ambient air at electric arc furnace	1.6 ng/m ³	Odabasi et al. 2017
Ambient air across Ghana	0.027 – 0.095 ng/m ³	Hogarh et al. 2012
Air at e-waste recycling (Ghana)	0.38 ng/m ³	Hogarh 2016
Air background	0.001 – 0.040 ng/m ³	IPCS 2001

3. How to conduct an PCN inventory

3.1. Step by step approach for planning and conducting an inventory

This chapter outlines five steps for planning and carrying out a national PCN inventory. The official contact point/national focal point of the Stockholm Convention or national project coordinator could be responsible for initiating the inventory process. The existing steering committee on POPs that was formed for the original NIP development could be re-established for updating the NIP and involved in the planning of the inventory.

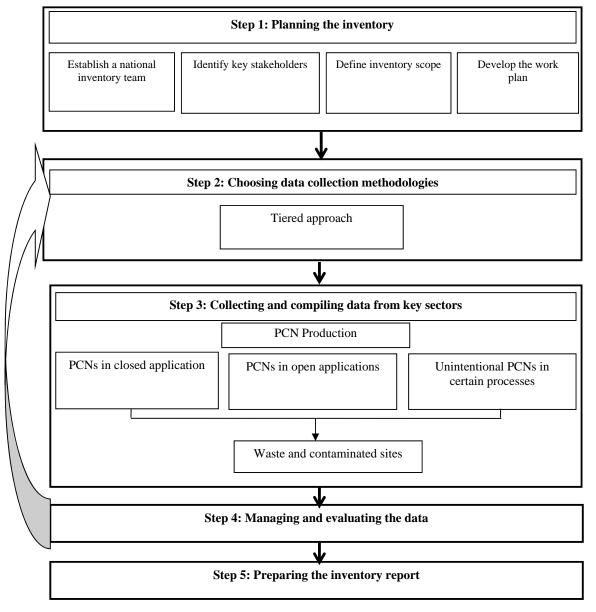


Figure 3-1: Overview of the national PCN inventory development process.

The inventory process might not be conducted in an entirely linear fashion. The inventory team may need to repeat activities in earlier steps depending on how the inventory proceeds and which sectors are involved. For example, although the identification of stakeholders is shown in step 1 (Figure 3-1), there may also be a need to identify further stakeholders at different points during data collection in step 3). The arrow going from step 4 (Managing and evaluating the data) back to step 2 (Choosing data collection methodologies) in Figure 3-1 indicates that steps 2 to 4 can be repeated until the data quality and coverage of the inventory reach a satisfactory level.

The inventory team will decide on the complexity of the methodology which is appropriate for their particular situations, taking into account their financial and technical capacities. For many countries, it could be evident at the beginning of the process that a complex monitoring (Tier III) may not be feasible (see chapter 3.2). Others could decide after evaluating the results of the initial inventory to undertake more in-depth data collection (move to a higher Tier) in the future, and include such activities as an activity within the action plan in their NIPs.

3.2. Integrated approach of PCN/POPs inventory development

Other POPs in particular PCBs have been used in several of the applications where PCNs have been used. For PCBs this includes closed applications such as condensers and transformers or oils in heat exchangers or hydraulic oils. Furthermore PCBs and PCNs have been used in the same open applications such as cables, paints, sealants or treatment of paper or textiles (IPCS 2001; UNEP 2012; Wagner et al. 2014; PCB Elimination Network 2014).

PCNs have also been used in wood treatment where a range of other POPs such as pentachlorophenol (PCP), endosulfan, lindane, technical-grade hexachlorocyclohexane (including alpha-, beta-HCH and lindane) or mirex have been used.

Furthermore short chain chlorinated paraffins (SCCPs) which are recommended for listing in the Stockholm Convention are also used in similar open applications as PCNs.

The activities for the development of inventories for PCNs should therefore be integrated with those for other POPs with same applications, closed or open, such as PCBs, SCCPs and POPs used in wood treatment (chapter 5 and 6).

PCNs as unintentional POPs (UPOPs) are formed together with polychlorinated dibenzo-*p*-dioxins (PCDDs), dibenzofurans (PCDFs), PCBs and other UPOPs (hexachlorobenzene, pentachlorobenzene) in sources listed in the UNEP toolkit (UNEP 2013). PCNs as UPOPs could be addressed together with other UPOPs in most sources. For some specific sources, unintentional PCNs might require an additional inventory effort (chapter 7).

When identifying wastes, containing or contaminated with PCNs, Parties may also consider an approach developed for PCBs inventorying and make use of the existing guidance for PCB inventory development (UNEP 1999; PCB Elimination Network 2010). The related Basel Convention technical guidelines also address PCN and PCB waste in the same guidelines supporting such an integrated approach (UNEP 2016).

3.3. Planning the inventory (Step 1)

The first step in developing a national inventory is to define the scope of the inventory and target the national relevant sectors for PCNs. It is important to clearly define the responsibilities for national inventory team in developing the inventory as to streamline the work. Parties are advised to establish a multi-stakeholder national inventory team for the task. The development of a national inventory of PCNs requires cooperation with the relevant stakeholders involved during the PCNs life-cycle (see Table 3-1).

In order to act in a coordinated and integrated manner, when planning, the inventory team should correlate with other inventory teams set up nationally under the Stockholm Convention. For example, (as PCNs have been used in similar ways as PCBs, which are also listed in the Convention) when conducting the PCB inventory in closed applications (transformers and capacitors) information on PCNs should be gathered too. Not many Parties have inventoried PCBs in open applications. As open applications of PCNs are similar to those of PCBs, information on PCBs should also be gathered when conducting PCN inventory in open applications.

Table 3-1: Sectors and stakeholders involved in the life-cycle of PCNs (and PCBs)

Sectors	Stakeholders
For all sectors	Ministry of Environment
	Ministry responsible for waste management
	Ministry of Industry
	Ministry of Labour
	NIP coordinator and steering committee
	Basel Convention focal point (and stakeholders)
	CSO/NGOs
PCN production	Industry/organochlorine association having produced or producing PCNs
Manufacturing of	Industry (formerly) producing transformers and capacitors
products/articles	Industry producing hydraulic fluids
where PCNs have	Industry producing cables for electrical equipment and cables sheaths
been used	Industry producing paints and other coatings (in particular chloroprene
	paints and lacquers and PVC copolymer paints)
	Industry producing sealants/caulks and putty
	Industry producing chloroprene rubber
	Industry producing wood preservatives
	Industries producing oils, impregnated paper, impregnated textile
Use of PCN	Authorities in charge with construction permitting
containing	Users/owners of transformers and capacitors (e.g. electricity supply)
materials	companies etc.)
	Users of hydraulic oil, especially in the mining sector
	Electrical equipment companies and construction companies using
	electrical cables and cables sheaths
	Users/industries and importers of paints (including chloroprene paints and lacquers and PVC copolymer paints and thinners)
	Building and road construction companies using paints and coatings
	Ship repair companies using paints and coatings
	Users (e.g. prefabricated concrete building companies)/industries and importers of sealants and materials for sealants
	Users/industries and importers of chloroprene rubber used especially for
	rubber belts, rubber belts for printers, conveyor belts and shock
	absorbing materials
	Ministry of Agriculture or Forestry and institutes and industries working
	with wood and treatment of wood
	Ministry of defence
Unintentional	Industry producing chlorinated solvents
PCNs (specific	Industries producing chlorinated paraffins
productions)	Industry producing chlorine with chloralkali processes (in particular those Industry producing chlorine with chloralkali processes (in particular those
Find of life	having used graphite electrodes)
End-of-life	Recycling companies (for cables, chloroprene rubber and impregnated/tracted wood wood)
treatment	impregnated/treated wood waste)
	Ship scrapping/dismantling companies Companies treating pointed scrap (e.g. electric are furnaces)
	Companies treating painted scrap (e.g. electric arc furnaces) Landfill eveners
	Landfill owners

3.3.1. Establish a national inventory team

The responsible national focal point for the Stockholm Convention could establish and/or lead a multi-stakeholder national inventory team to acquire the necessary competences and access to relevant inventory information. The team would comprise government ministries with a mandate for chemicals and waste management, industry, forestry, the national customs service, the private sector, non-governmental organizations (NGOs), and academics and researchers from universities and research institutes working on old and new POPs, waste management and possibly material flows, among others (see Table 3-1). National POPs or waste management consultants and material flow experts, knowledgeable in these issues, could also be hired to facilitate the work of the team.

The national focal point and/or the consultants would brief and educate the team on the Stockholm Convention's mandates, obligations and the new POPs.

3.3.2. Identify key stakeholders

The first meeting of the national inventory team provides the opportunity to determine the available information in various stakeholder organizations and to brainstorm how best to proceed with the inventory exercise.

The inventory development requires cooperation between relevant government authorities and official agencies, producers, importers and distributors, manufacturers, fabricators, community-based organizations and NGOs, organized labour and trade unions, industrial enterprises, other private-sector organizations, the waste management and the recycling sector, and users and owners of articles possibly containing PCNs. Representatives from the key sectors could be included in the inventory team, while others could simply be asked to provide data/information.

Since PCNs were used mainly until the 1990s, industries operating at/before that time should be a main target during the inventory process. Since chloroprene rubber and related applications have also more recent uses (up to 2000), companies producing or using chloroprene rubber who operated before/in 2000 should also be approached for information.

When approaching companies for gathering information, information on current and formerly used alternatives to the use of PCNs should also be gathered.

Making preliminary contact

Making contact with stakeholders at the beginning of the inventory exercise can give them a better understanding of the background, scope and objectives of the inventory and provide them with an opportunity to communicate their views and questions. This initial feedback can help make the inventory more effective by targeting the relevant areas of national use.

General tools that can be used to identify and contact stakeholders include:

- Telephone interviews using phone books;
- · Postal communication using national registers;
- Email/Web-based information sourcing;
- Face-to-face interviews.

Consulting with a small number of relevant stakeholders

During the inventory planning stage, it may be more efficient to contact and consult only a small number of relevant stakeholders such as large-scale manufacturers, national industrial associations and the customs service. Gap analyses conducted in the evaluation of the initial assessment or the preliminary inventory could result in the need to contact some of these stakeholders again to get more information or identify other stakeholders to be contacted to help fill in the information and data gaps.

Holding stakeholder group meetings

There may be a large range of stakeholder groups involved depending on the areas of use of PCNs for manufacturing different products/articles: electricity, mining and construction sectors, industries producing cables, paints, sealants/caulks and putty, chloroprene rubber, wood preservatives, textiles, paper and oils. Such meetings would also address other POPs used in the respective applications and products in particular PCBs (see chapters 5 to 7).

3.3.3. Define the scope of the inventory

Defining the scope of the inventory involves identifying the relevant national sectors to be investigated further. This can be achieved by consulting key stakeholders (see Table 3-1) and focusing on the former and current production, use categories and life cycle stages discussed in chapters 4 to 8 (in principle major uses in closed applications like transformers and capacitors (inventoried during PCBs inventory) and open applications such as cables, paints, sealants/caulks and putty, chloroprene rubber, wood preservatives, paper, textiles (inventoried together with PCBs).

Main information includes:

- Past and current production, import and export of PCNs at the national level;
- Past use of PCNs in manufacturing closed and open applications;
- Past use of PCNs containing products;
- Alternatives to PCNs in production of open applications;
- Recycling practices of PCNs containing products;
- Disposal practices for production residues and products and articles containing PCNs when they become wastes;
- Potentially contaminated sites.

The following criteria are important in defining the scope of the inventory:

- Obligations for PCNs under the Stockholm Convention (see chapter 1);
- Objectives of a PCN inventory (see chapter1);
- Existing resources and capacity;
- National priorities.

The degree and depth of the inventory can be defined by consulting the chapters 3.2, 3.3 and the tiered approaches mentioned in chapters 4 to 8, and considering the resources needed.

3.4. Choosing data collection methodologies (Step 2)

3.4.1. Tiered approach

The tiered approach to collecting data in a PCN inventory is illustrated in Figure 3-2. The suggested methodologies for data collection in the three tiers are described in chapter 3.2.1 and mentioned in chapters for the individual inventory sectors. This approach provides flexibility to a wide range of Parties with varying priorities and capacities. Each tier represents a level of methodological complexity. Moving from lower to higher tiers implies a Party is opting for approaches that are progressively more demanding in terms of complexity and data requirements, and therefore more resources may be needed.

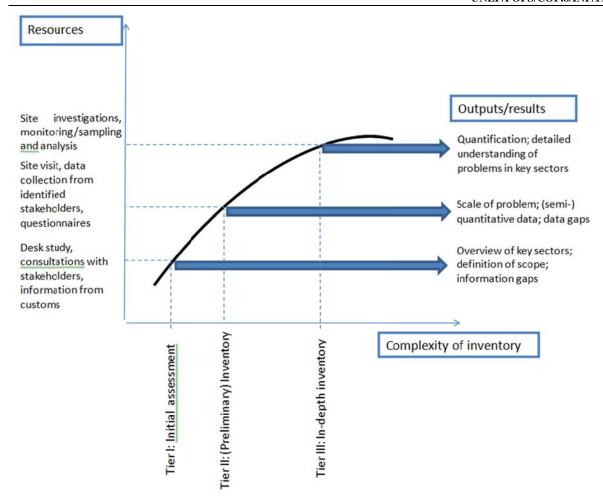


Figure 3-2: The tiered approach to the inventory of PCNs

Tier I: Initial assessment

Tier I methods usually rely on readily available information and statistics. Methods used for higher tiers involve more resource-intensive data collection activities and possibly country-specific measurements but should also yield more accurate results.

Parties should endeavour to use methods that provide a robust level of certainty. This is especially true when, for example, the preliminary inventory concludes that PCNs could pose high human health and environmental risks in the country and more accurate data is needed to prioritize risk reduction measures and estimate their costs, while making efficient use of available resources and taking into account available technical capacity.

The initial assessment (Tier I) provides the inventory team with a general idea of where the problems may lie and, more importantly, which sectors require further investigation and information gaps. Tier I outputs are rather qualitative (chapter 3.2.1) and require (subsequent) verification. The (preliminary) inventory (Tier II) focuses on the major sectors and generates (semi)quantitative data. The in-depth inventory (Tier III) uses in depth assessment and possibly, includes analytical measurement methods to obtain precise data on the relevant sectors.

Tier II: (Preliminary) Inventory

The preliminary inventory generally focuses on specific sectors, as shown in Figure 3-2. It involves surveys and site visits to better estimate national data that were identified as missing in the initial assessment/Tier I.

Possible applications and uses (Table 2-4) and target locations can be identified, followed by site visits including:

Current and former production sites of PCNs;

- Former production sites of PCN (and PCB) containing products;
- Companies which have possibly used PCNs;
- Waste collection centres and recyclers;
- Waste management facilities;
- Storage and disposal locations of materials containing PCNs.

Tier III: In-depth inventory

The in-depth inventory may be undertaken if the preliminary inventory concludes that PCNs could pose high human health and environmental risks in the country or near contaminated sites and if more accurate data are needed to prioritize risk reduction measures and estimate their costs. Data collection in this tier relies on the use of analytical methods that may include monitoring measurements with instrumental analysis. Instrumental analysis is similar to the analysis of PCBs using gas chromatography electron capture detector (GC-ECD) or gas chromatography mass spectrometry (GC-MS) (see Draft Guidance on Sampling, Screening and Analysis of Persistent Organic Pollutants in Products and Articles) (UNEP 2017c). It may also involve detailed inspections of sites mentioned in Tier II and in the inventory chapters below.

3.4.2. Indicative, qualitative and quantitative methodologies

A number of different methodologies can be used for gathering information about PCNs. The methodologies can be divided into three groups:

- Indicative method: provides initial information for further planning of the inventory depending on the availability of resources. This method is quick and does not require significant human and financial resources. Activities include desk study of existing information, workshops, and interviews. It is normally used in the initial assessment.
- Qualitative method: uses questionnaires to obtain more specific data. Data management is based on estimations from known levels of quantities of PCNs used and total production volumes in production processes, and manufacture of products and articles. Workshops and interviews with stronger obligations (legal tools) may also be helpful in obtaining data from the industry. This method is normally used in the initial assessment and preliminary inventory.
- Quantitative method: provides accurate and specific numerical information, but needs to
 be carried out by experts or involve experts in the relevant fields of PCNs and the sectors
 of investigation. This is an advanced stage of the inventory that includes detailed
 interviews with industry and possibly site inspection. The quantitative methods might also
 use sampling and analysis for some areas where the extent of PCNs use is not known.
 Such investigations might be extensive and labour intensive and if instrumental analysis
 (GC-ECD or GC-MS) is involved such an assessment would become costly. This method
 is normally used in the in-depth inventory. Some information on PCN analysis is compiled
 in Annex A.

Four approaches that can be used for data collection are discussed briefly below.

Desk study of existing information

The desk study involves gathering information about existing past and current national data on (former) production and use of PCNs (and other POPs in these uses). This information might be obtained from this inventory guidance, related Basel Convention technical guidelines (UNEP 2016), the customs service, national bureau of statistics, published literature in scientific journals, technical reports or notes from industry and industry associations, commissioned research reports, and Internet searches. The information should be collated, evaluated and verified if possible, and a gap analysis of the data could be undertaken as well. This approach is typically used in the Tier I assessment.

National sensitizing/inventory workshop on Stockholm Convention and new listed POPs including PCNs

A national workshop involves major stakeholders in the production and use of PCNs. In such a workshop PCBs in open applications and PCP and other POPs in wood treatment could be combined. The national importance of the inventory exercise would be emphasized to participants while demanding their cooperation and unhindered release of available data in their custody in the national interest. If confidential business information is involved, agreements should be reached with respective industries. Breakout sessions and group meetings can be organized during the workshop to ensure that all sectors involved in the production and use of PCNs are adequately covered as well as to get consensus on how best to collect and compile data.

Questionnaires

Questionnaires might be valuable instruments for primary data collection in inventory programs. Based on preliminary contact and consultation meetings with stakeholders, a questionnaire with explanatory notes can be sent to the relevant stakeholders. Questionnaires are provided for former and current PCN producers and for former PCN users (see Annex 1 and Annex 2) which can be modified as needed. In addition, the UNEP questionnaire for PCB containing equipment can also be used for PCNs (Annex 3). They can be administered through various outreach mechanisms, including electronic distribution, postal distribution; supply chain distribution, NGOs, local governments and community leaders. Questionnaires might best be used for one-on-one interviews or in the frame of a stakeholder workshop.

Site inspection, sampling and analysis

Samples of products and articles can be gathered during on-site inspections of relevant storage facilities, in buildings and construction possibly containing PCNs, recycling locations, and waste disposal/storage facilities.

Some information on instrumental analysis of PCNs has been compiled in Annex 4. Monitoring of PCNs in waste fractions has been conducted in Japan demonstrating PCN presence in Neoprene FB rubber at high levels but in most other samples at relatively low levels (Table 2-5) Yamamoto et al. 2005).

3.5. Collecting and compiling data from key sectors (Step 3)

The inventory team should investigate whether the following exist in the country:

- Former and current production of PCNs:
- Industries formerly using PCNs;
- Products and articles containing PCNs in use/used;
- PCNs in waste and how such waste is managed (see also the related Basel Convention draft technical guidelines (UNEP 2016));
- Products containing PCNs that were recycled, the possible extent of recycling, and the types of articles produced from recycling, including the life cycle of PCNs and its potential for emissions;
- Stocks and wastes from current and former production and use in industries (countries that produced/produce PCNs or used/use PCNs in industries);
- Sites with activities that could have potentially contaminated the sites or environment by PCNs (see chapter 8).

It is desirable to collect and compile the following numerical data in the inventory:

- Quantities of PCNs formerly and currently produced, traded nationally and exported;
- Quantities of PCNs used historically for manufacturing of closed (transformers and capacitors) and open applications (e.g. cables, paints, sealants/caulks and putty, chloroprene rubber, wood preservatives, paper, textiles);

- Quantities of products containing PCNs (e.g. transformers, condensers, cables, paints, chloroprene rubber, wood preservatives) recycled and quantities of products made from recycling;
- Buildings, construction, ships and equipment painted with PCN paints;
- Quantities of waste generated containing PCNs.

Data collection approaches will vary from country to country based on the data gathered in steps 1 and 2; they may be by estimations, using statistical data, industry provided data or possibly measurements.

The focal sectors to be investigated in the national inventory fall under five key areas:

- PCNs production, import and export (chapter 4);
- PCNs use in closed applications (chapter 5);
- PCNs use in open applications (chapter 6);
- PCNs unintentional releases in specific processes (chapter 7);
- Identification of contaminated sites (chapter 8).

In addition, data collected for the first four areas will form the basis for the preliminary inventory of contaminated sites.

3.6. Managing and evaluating the data (Step 4)

3.6.1. Data management

Since Parties have different designs and levels of legal framework, political organization and economic support for environmental management, different methodologies may be applied in the data gathering process as described in chapter 3.2. The management of collected data should be done as consistently and as transparently as possible. During the data processing, all the assumptions and conversion coefficients adopted as a result of expert judgement, where needed, should be recorded and mentioned when the results are presented.

Before the inventory development starts, all the data formats including questionnaire survey formats should be determined to anchor the consistency of the data collection as much as possible. If some data conversions and estimations are done by stakeholders, the inventory team should provide training on how to estimate the amount of PCNs (and PCBs and other POPs in the inventoried applications) and how to fill out the questionnaire. This will reduce the possibility of errors during the data management activities.

3.6.2. Mechanism for evaluation of the inventory

Some challenges may still exist at the end of the inventory including a lack of detailed information on certain applications in particular since most uses of PCNs were terminated decades ago (see chapter 2.4) and are in a range of open applications which are difficult to assess. An evaluation of the process, strategy used and information collected can take place along with a decision on what further actions are needed to make the inventory more complete.

The evaluation includes identification of the following:

- Gaps and limitations;
- Need for validation of the information compiled in the inventory;
- Further actions needed to make the inventory more complete;
- Actions needed to meet the requirements of the Stockholm Convention.

Important elements in this evaluation step are to identify any gaps and limitations, and the measures needed to make the inventory more complete. Other ways to involve the stakeholders and other data collection strategies (see steps 2-4) could then be considered. A gap analysis in the evaluation of the initial assessment or preliminary inventory could result in the need to contact some of the stakeholders again to get more information or identify other stakeholders to be contacted to help fill the gaps.

For inventory sectors with limited information, stakeholder meetings may be a necessary measure. In some cases, government regulations may be required to ensure that stakeholders report their holdings, cooperate with the national authorities and engage in the national inventory. To draft a regulation and bring it into force may require a long time (a year at a minimum in some places).

Gaps, limitations and necessary actions to complete the inventory will also be valuable information for the NIP, especially for developing countries with a need of financial support. It is important for developing countries to identify whether and what technical and financial support is necessary to complete the inventory. Even if the inventory is very incomplete, the NIP is expected to provide information on gaps and the limitations of a Party's resources and capacities — information that is useful to identify technical and financial needs.

It is also important to identify whether the current situation meets the requirements of the Convention, including the actions needed to fulfil the obligations of the Convention.

The inventory might also require revision at a later stage when the action plan is updated. This can also be conducted using the strategies described in this guidance.

3.7. Preparing the inventory report (Step 5)

The final step for the inventory team is to prepare the PCNs inventory report. This report will include the inventories of all sectors investigated by the Party (see chapters 4 to 7), as well as information on potential contaminated sites (see chapter 8).

Although its aim is to support the development of the NIP, the report can also be used for other purposes such as feeding into Article 15 reporting, developing post-NIP projects, and developing effective strategies and action plans for managing listed PCNs to meet the obligations of the Convention.

As highlighted in the individual chapters, the inventory development and management should be combined with the management of PCBs and other POPs used in the same applications.

The essential elements of the report are:

- Summary (which can be used for the NIP report);
- Objectives and scope;
- Description of data methodologies used and how data were gathered, including all the assumptions and conversion coefficients adopted as a result of expert judgement;
- Final results of the inventory for each sector considered a priority for the Party (using a format to be provided in this guidance, as such or adapted from that format);
- Results of the gap analysis and limitations identified for completion of the inventory;
- Further actions (e.g. stakeholder involvement, data collection strategies) to be taken to complete the inventory and recommendations.

4. Inventory of PCNs in production and import/export

4.1. Production of PCNs (former and current production)

Parties to the Stockholm Convention shall prohibit and/or eliminate the production of PCNs, except if they have notified the Secretariat of their intention to utilize the time-limited specific exemption for production and use of PCNs as intermediate for the production of polyfluorinated naphthalenes, as provided in Annex A to the Convention. The Party registering the specific exemptions should provide to the Secretariat the information on the production and use of PCNs.

The register of specific exemptions for PCNs is available on the website of the Stockholm Convention

(http://chm.pops.int/Implementation/Exemptions/SpecificExemptions/tabid/1133/Default.aspx).

Countries that are producing PCNs or formally produced PCNs should compile data on the current and historic production of PCNs taking into account how to treat confidential business information.

Information on the amount of related current and former production of wastes and the historic management and disposal of wastes containing PCNs should be gathered within the inventory process. The information on stocks of PCNs from current and former producers and users should be noted and included in the inventory.

A questionnaire has been developed for addressing current and former producers which can be used for gathering information (see Annex 1).

Information on alternatives to PCNs in closed and open applications should also be collected from former and current producers of PCNs.

Information on contamination at and around production sites and/or associated landfills and surface water should also be gathered (see chapter 8 on contaminated sites), taking into account that PCN contamination has been detected around the production sites of PCNs (USEPA 1977; IPCS 2001).

The information on current and former production of PCNs should include data on related exports. If available, the uses of the formerly produced PCNs should also be compiled.

All relevant information should be included in the inventory report and hence in the NIP.

4.2. Import and export of PCNs

4.2.1. Import and export of PCNs for exempted use

Until such time that the production and use specific exemptions⁶ are in effect for PCNs, the chemicals may be exported or imported by Parties that are registered for those specific exemptions (see Guidance for the control of the import and export of POPs, UNEP 2012b). Such imports and exports should be recorded in the inventory including the volumes. Currently PCNs are not listed in the Rotterdam Convention; therefore they are not subject to the Prior Inform Consent (PIC) procedure.

Information on exports could be gathered from the chemical industry or associations that are producing or using PCNs, and possibly from customs. The information obtained should be included in the inventory.

Currently PCNs do not have specific Harmonized System (HS) codes; therefore HS codes cannot be used for assessing imports of PCNs at the moment. For the PCN mixtures, CAS numbers and trade names may be used for the search at the custom level (see Table 2-1 and Table 2-4).

Care should be taken to avoid double counting any import, export and use of PCNs when documenting the life cycle. For example by not double counting the volumes of the imported PCNs and further use of PCNs in production of PFNs and to clearly document this in the report. Since the imported PCNs should only be used for the production of PFNs, no additional PCNs should remain in the country. It is still useful to quantify the amount of PCNs used for the

⁶ Production of PCNs as intermediates in chemicals for the production of PFNs, including octafluoronaphthalene and use of PCNs for the production of PFNs, including octafluoronaphthalene.

production of PFNs as a proof that the produced or imported PCNs have only been used for the exempted purpose.

4.2.2. Import and export of PCNs in products and articles

PCNs in products and articles should not be imported or exported after the entry into force of the amendment. The use of PCNs in articles and products has stopped in the 1980s and 1990s with the exemption of PCN use in chloroprene rubber which continued until 2000 (see chapter 2.3). There is no indication that PCNs are intentionally used in products or articles today. Therefore import and export of new products are not considered to contain intentional PCNs (for unintentional PCN contamination in chemicals and products see chapter 7).

Imported second hand equipment might still contain PCNs. From the former uses (see Table 2-4) in particular transformers and capacitors have long service lives and therefore imported used transformers and capacitors might still contain PCNs. Since such imported used equipment should anyway be screened for PCB contamination, the PCNs would also be detected (see chapter 5).

4.2.3. Import and export of PCNs in wastes

Import and export of PCN-containing wastes may take place for the purpose of environmentally sound disposal in accordance with the Basel Convention procedures for transboundary movement of hazardous wastes. A "Draft updated technical guidelines on the environmentally sound management of wastes consisting of, containing or contaminated with polychlorinated biphenyls, polychlorinated terphenyls, polychlorinated naphthalenes or polybrominated biphenyls" has been developed (UNEP 2016). In this Basel guideline waste categories possibly containing or contaminated with PCNs (or PCB)⁷ have been compiled (UNEP 2016; Table 4-1). Annex I lists some of the wastes which may consist of, contain or be contaminated with PCNs (and PCB/PCT). Also list A of Annex VIII includes a number of wastes or waste categories that have the potential to contain or be contaminated with PCNs (or PCBs) (see Table 4-1; UNEP 2016). Also list B of Annex IX of the Basel Convention includes some wastes or waste categories that have the potential to contain or be contaminated with PCNs (Table 4-1).

The provisional low POP content value for PCNs has been set at [10 mg/kg or 50mg/kg] (UNEP 2017b) and the wastes above this concentration would be considered as "PCN-containing wastes".

The import and export of such wastes should be recorded in the inventory including detailed description of the wastes and information on the respective environmentally sound disposal.

Notifications of import and export of wastes listed in the Basel Convention includes in the respective Basel categories in the import/export procedure documents. This information can be used for the inventory purpose of potentially PCN contaminated waste imports or exports. The notifications might include specific information on PCN, PCB or other POPs content.

For a Tier III inventory, selected imported/exported waste fractions with high risk of PCN contamination such as category Y5, Y 10, Y12, Y45, A1090, A1100; A1190; A3040; A3180; A3180 could be analysed for PCN content.

⁷ Since the amount of industrial PCBs is ca. 10 times largest than PCNs, the major contaminants are normally PCBs.

Table 4-1: Basel Convention waste categories that might contain or be contaminated with PCNs (UNEP 2017b)

Basel Conv. Annex category	Category	Type of waste
Annex 1	Y5	Wastes from the manufacture, formulation and use of wood preserving chemicals;
	Y6	Wastes from the production, formulation and use of organic solvents;
Y8 Y		Waste mineral oils unfit for their originally intended use
	Y9	Waste oils/water, hydrocarbons/water mixtures, emulsions;
	Y10	Waste substances and articles containing or contaminated with PCBs and/or polychlorinated terphenyls (PCTs) and/or polybrominated biphenyls (PBBs);
	Y11	Waste tarry residues arising from refining, distillation and any pyrolytic treatment
	Y12	Wastes from production, formulation and use of inks, dyes, pigments, paints, lacquers, varnish
	Y13	Wastes from production, formulation and use of resins, latex, plasticizers, glues/adhesives)
	Y18	Residues arising from industrial waste disposal operations;
	Y41	Halogenated organic solvents.
	Y45	Organohalogen compounds other than substances referred to in this Annex (e.g. Y39, Y41, Y42, Y43, Y44)
List A of Annex VIII	A1190	Waste metal cables coated or insulated with plastics containing or contaminated with coal tar, PCBs, lead, cadmium, other organohalogen or Annex I compounds to exhibit Annex III characteristics;
	A1090:	Ashes from the incineration of insulated copper wire;
	A1100:	Dusts and residues from gas cleaning systems of copper smelters;
	A3040	Waste thermal (heat transfer) fluids;
	A3160	Waste halogenated or unhalogenated non-aqueous distillation residues arising from organic solvent recovery operations;
	A3170	Wastes arising from the production of aliphatic halogenated hydrocarbons
	A3180	Wastes, substances and articles containing, consisting of or contaminated with PCBs, PCT, PCNs, PBB, or any other polybrominated analogues of these compounds, at a concentration level of 50 mg/kg* or more;
	A4140	Waste consisting of or containing of specification or outdated chemicals corresp. to Annex I categories and exhibiting Annex III haz. characteristics;
List B of Annex IX	B1040	Scrap assemblies from electrical power generation not contaminated with lubricating oil, PCB or PCT to an extent to render them hazardous;
	B3040	Rubber wastes ((i) Waste and scrap of hard rubber (e.g., ebonite); (ii) Other rubber wastes (excluding such wastes specified elsewhere).

^{*}The provisional suggested low POP content for PCN is [10 mg/kg or 50mg/kg] (UNEP 2017b)

5. Inventory of PCN stocks in closed applications

Former use of PCNs in closed applications are largely identical to the use of PCBs. In most closed applications such as transformers or capacitors the volume of PCBs used were higher than that of PCNs and have been addressed globally for more than a decade. Therefore, where appropriate, PCNs could be addressed within or together with the inventory of PCBs in closed applications.

5.1. PCNs in capacitors and transformers

A major use of PCNs was in capacitors, particularly in the impregnated paper, since the 1930s (Jacobsson and Asplund 2000). PCNs have been used in capacitors from 1930s until 1980s. PCNs have been used for a slightly longer period than PCBs which were mainly used between 1940s to 1980s. However the product and use volume of PCBs were ca. 10 times larger than that of PCNs. Therefore PCNs in capacitors could be addressed within the inventory of PCBs in capacitors or, where possible, a common inventory would be developed. The UNEP questionnaire developed for inventory of PCB equipment (see Annex 3).

The amount of PCNs in transformer oils was considerably smaller than PCBs. There has been no report of a transformer containing pure PCNs in the frame of the Stockholm Convention inventory work until now. Therefore the amount of pure PCN transformers can be considered small. However PCNs exist as unintentional contaminants in all PCB transformer oils since commercial PCBs contained traces of PCNs (0.01–0.09% of PCB content; see chapter 7.2 Table 7-1; Falanysz 1998, Huang et al. 2015; Kannan et al. 2000, Yamashita et al. 2000).

Most of the assessments of transformer oils containing PCBs have been conducted using test kits which measure the total amount of chlorine of PCBs such as Clor-N-Oil or Dexsil test. Within those assessments, PCNs are also tested positive through the same mechanism as PCBs and could be managed accordingly.

The Basel Convention technical guidelines (UNEP 2017b) provides that it is generally possible to determine whether transformers and capacitors contain PCBs, PCTs or PCNs by inspecting the equipment type designation on the name plates and the product labels or literature issued by the manufacturer, and by referring to the date of production of the equipment (UNEP 2016). This is only true for originally PCB/PCN filled transformers but not for transformers which are cross contaminated with PCB oils by maintenance. Therefore even recently manufactured transformers without information on the plate could be contaminated with PCNs of above [10 mg/kg or 50 mg/kg] or PCBs of above 50 mg/kg through retrofilling or maintenance work. The insulating oils in electrical equipment potentially containing PCNs or PCBs should therefore be analysed for those chemicals.

Not only should the PCN/PCB content of transformers in use be checked, but also the contamination of transformers and capacitors out of use or in reserve. Examinations should also include spare oils and other equipment that could contain PCBs (e.g. heat exchangers, circuit breakers, oil cisterns and pipe systems).

Capacitors and transformers potentially containing PCNs may be tested for organochlorine using the test kits for PCBs. The chlorine detected could stem from PCBs or PCNs. PCN-containing condensers/transformers could also be identified within the monitoring of condensers or transformers for PCBs using GC-ECD (see Annex 4). Compared to the analysis of PCBs which have 209 congeners, the chromatogram of the PCNs (75 congeners) is slightly less complex with a similar but specific retention time in GC analysis overlapping with each other (see Annex 4). Therefore low levels of PCNs in PCBs cannot be determined by GC-ECD.

When the amount of chlorine detected by chlorine screening methods was considerably higher than the amount of PCBs detected by GC-MS, an additional analysis of PCNs should be performed. When testing transformer and oils for PCBs and PCNs, masses for both PCBs and PCNs should be selected in the mass spectrometer.

When using the density test⁸ for pre-screening of pure Askarel PCB transformers, pure PCN-containing transformers would also be tested positive since the density of PCNs is similar to that of PCBs (1.2 to 1.5).

As capacitors are a sealed entity contamination after manufacture can be excluded. Considering the fact that after 1990 or newer no PCN was used anymore it can be assumed that capacitors manufactured after this date are PCN free. Capacitors that bear no information about the dielectric fluid and were manufactured before 1990 or before should be sampled and analysed, or regarded as possibly containing PCN or PCB. Since capacitors are built into hermetically closed containers and there is no direct access to the cooling liquid, it is not possible to take samples for analysis without destroying the casing of the equipment.

In the case of light ballasts and WEEE equipped with small capacitors, it is difficult to determine whether they contain PCBs as dielectric fluids. The PCB or PCN content of such equipment should be carefully determined by referring to equipment type designations and production dates (UNEP 2016).

The decision steps for categorising capacitors are the following:

- 1. Check year of manufacture: If manufactured in or after 1990 → "PCN/PCB free"
- 2. Check nameplate: If there is an indication about presence/absence of PCN/PCB \rightarrow categorise accordingly.
- 3. If unclear then either drill, sample and analyse capacitor or categorise as PCB/PCN containing

The information on transformers and condensers contaminated with PCNs and PCN-containing waste oils should be included in the PCN inventory report and respective chapter in the updated NIP. The respective concentration of PCNs should also be noted in a similar way as for PCBs.

It is recommended to have one database for PCN and PCB contaminated transformers and condensers.

5.2. PCNs in hydraulic fluids

PCNs, together with PCBs, have been used in the hydraulic fluids in the mining sector at least until 1989 (Popp et al 1997). During the development of inventory of PCBs in hydraulic oils in the mining sector and other sectors, PCNs could also be detected by the screening methods of PCBs based on the chlorine content.

The volume of hydraulic oils contaminated by PCNs (and PCBs) should be noted and distinguished in the inventory. The respective concentration of PCN should also be recorded.

34

⁸ With the density test only the pure PCBs and PCNs are detected. For PCN and PCB contaminated oil having a density of less than 1, the density test does not reveal PCN/PCB-contamination and cannot be used.

6. Inventory of PCNs in open applications

A major use volume of PCNs were in open application such as cables, paints, sealants/caulks and putty, chloroprene rubber, wood preservatives, paper, textiles (see Table 2-4). Depending on the time span when PCNs were used in the individual applications and the half-life of these products, most of the products/articles might have entered end of life. Some PCN applications which are more recent (e.g. paints and chloroprene rubber) and have longer half-lives (cables, sealants or putty in buildings) may be (partly) still in use and in products (see chapter 2). Open applications which may be (partly) still in use are addressed in chapters 6.1 to 6.5. Open applications which have mostly entered end of life are listed in chapter 6.6 for completeness.

As described in chapter 2.3, PCBs were also used in a range of open applications where PCNs were used. Since PCBs in open applications have not been systematically addressed within Stockholm Convention inventory activities yet, they are included here in chapters where PCB use might be relevant. For several of this uses PCBs have been used in larger volumes compared to PCNs. Also some other POPs have been used in these open applications and are mentioned in this chapter.

The concentration range of PCNs/PCBs in some open applications are compiled in Table 2-5.

6.1. PCNs and other POPs in cables

The use of PCNs as flame retardants in cables and cable sheaths was a major use of PCNs (Jacobsson & Asplund 2000). Other POPs like PCBs and PBDEs have also been used as flame retardants in cables and cable sheaths.

The major use of PCNs was during 1920s to 1960s and most of these cables from electrical equipment have already entered end of life and have either been disposed to landfills, treated in cable recycling or other end of life treatment and would therefore not require a specific inventory or management activity.

Cables used in construction of houses or other long term use might still exist.

Cables containing PCBs (used in the 1960s/1970s) and PBDEs (produced since the 1970s) are partly still in use. Within the inventory, the information on cables containing PCBs and PBDEs would also be addressed.

The estimated total amount of the remaining PCN-containing cables should be noted in the inventory report and the NIP. If data on PCN levels in the recycled cables are available, such information should also be noted in the inventory.

The information on the management of such cables should be assessed in the inventory report as a basis for the establishment of environmentally sound management of cables in the country.

Such an inventory links to the releases of unintentionally formed POPs from the smouldering of cables. The related releases of unintentional POPs should also be calculated and integrated (see UNEP U-POP toolkit category 2I (UNEP 2013)).

The technical guidelines of the Basel Convention (UNEP 2016) and BAT/BEP guidelines for Annex C chemicals (UNEP 2008) should be consulted for the environmentally sound management of waste cables.

6.2. PCNs and PCBs in paints

PCNs have been used in lacquers and underwater paints and as raw materials for dyes (IPCS 2001; Jacobbson & Asplund 2000). Bayer produced paints containing PCNs until the beginning of the 1980s (Potrykus et al. 2015). PCBs have been used in such paints which were the major open applications of PCBs until the 1970s and possibly early 1980s (Jartun et al. 2009; Wagner et al. 2014).

Since both PCBs and PCNs have similar open applications in paints and painted constructions and equipment with PCBs in a larger volume than PCNs, both PCBs and PCNs should be addressed in the inventory of such applications.

PCNs⁹ and PCBs have been used in paints and coatings as corrosion protection for metal constructions such as bridges, towers, ships, pressure pipes, water sluices, electricity poles, transformers, tanks (outdoor and indoor) and machinery (Eklund & Eklund 2014; ELSA 2014; LfU 2012; Johnsen & Engoy 1999; PCB Elimination Network 2014; USEPA 2000; USEPA 2013; Wagner et al. 2014). For PCBs it has been described that such additives were mainly used in chloroprene paints and chloroprene lacquers as well as in PVC copolymers (BUWAL 2000). Concentrations ranged from 5 to 35% (BUWAL 2000). For Aroclor-containing paints, a concentration of up to 10% Aroclor 1254 has been reported, which, after drying, resulted in a PCB concentration of up to 25% (Griggs & Bellrichard 2011).

Chloroprene paints containing PCNs or PCBs were also used in underwater paints and lacquers for concrete and brick. They were used as undercoat and as top coat/covering colour (BUWAL 2000).

Monitoring data are mainly available for PCBs (Weber et al. 2015). For Switzerland it is estimated that at least 20% of swimming pools contain PCBs while the share of PCNs has not been estimated (Knechthofer 2009) and currently an inventory is developed for all public pools (AGIR 2013).

For the inventory, the former use of PCNs and PCBs in paints for corrosion protection of metal constructions and for paints used in swimming pools and other underwater paints and lacquers uses should be assessed.

As a first step the producers, users/industries and importers of paints (including chloroprene paints and lacquers and PVC copolymer paints and thinners) should be interviewed to obtain information on the former use of paints containing PCNs (and PCBs) in the country (see the questionnaire in Annex 2). This would include:

- The time when PCNs and PCBs have been used in paints;
- Type of paints in which PCNs and PCBs have been used;
- Application areas of paints containing PCNs and PCBs in the country;
- Known individual constructions in which paints containing PCNs or PCBs (might) have been used.

An inventory of major metal/steel constructions (steel bridges, steel towers, pressure pipes, pipelines, water sluices, electricity poles etc.) which have been built before 1980s should be compiled. Information on which anti-corrosion paints/lacquers have been used should be included.

For constructions which potentially contain PCNs or PCBs, painting/repainting history of the construction should be documented, including whether the construction has been (partly) sand blasted to remove paints. The information of abrasive blasting of paints is in particular relevant since such activities can result in releases of 100 kg to tonnes of PCNs or PCBs into the environment. It has been reported for the abrasive blasting of paints from a bridge in Czech Republic releasing approximately 100 kg of PCBs into the Elbe river (ELSA 2016) and the abrasive blasting of a painted concrete bridge in Norway where ca. 1600 kg of PCBs have been released with associated contamination of the environment (Jartun et al 2009). Also the blasting of paints from a dam in Switzerland has recently contaminated the river Spöl (Russi 2016).

The inventory should also assess the former use of paints containing PCNs and PCBs in ships including military ships. Within this assessment, information on the areas where those ships have been painted and repainted should be collected. Such areas may be contaminated with PCNs and PCBs and possibly also with other chemicals such as DDT, tributyltin and heavy metals (Eklund & Eklund 2014; ELSA 2016; Johnsen & Engoy 1999; see chapter 8).

In a Tier III assessment (selected) metal constructions should be monitored for the presence of PCNs and PCBs¹⁰. The assessment could also assess contamination in the surrounding in particular if paints have been removed by abrasive blasting (e.g. sand/air-blasting).

⁹ Most information has been published for PCBs but applications are most likely identical.

¹⁰ In addition also heavy metals (lead, cadmium and chromium) used in anticorrosion paints could be included in such monitoring (Minnesota Pollution Control Agency 2011).

For the inventory the estimated total amount of the remaining PCN and PCB paints and painted objects should be noted in the inventory report and the NIP. This should also include major contaminated objects like bridges, towers, ships, silos or other objects.

The use of paints containing PCBs in silos for animal feed has been reported which resulted in the contamination of feed and milk (de Alencastro et al. 1984; Justitia 2016). While contamination of cows with PCNs has also been documented (US Ministry of agriculture 1954) major sources were lubricating oil and grease. It is unknown if PCN containing paints have been used for purposes sensitive for human exposure.

PCB paints have also been used as flame retardants for wood panels for room ceilings ("Wilhelmi" Panels), for road marking), paints on concrete, brick and in screed (Jartun et al. 2009; Weber et al. 2015). It is unknown if PCN paints has been used for these purposes.

6.3. PCNs and PCBs in sealants/caulks and putty

The use of PCNs in sealants and putty has been reported until around 2000 (Yamashita et al. 2003; UNEP 2013). For PCBs, sealants/caulks and putty in buildings and other constructions have been major open applications (USEPA 2015; Wagner et al. 2014) while for PCNs those applications were minor. For PCBs, the uses were mainly from 1950s to 1970s or 1980s depending on the regulations in countries or regions.

PCNs seem to have been used until ca. 2000 in East Asia (Yamashita et al. 2003). The buildings with a large amount of sealants were those with (prefabricated) concrete where sealants were used as joints. Typical sealants containing PCBs were polysulfide sealants (e.g. Thiokol). Due to the similar properties, these sealants may also contain PCNs. Other sealants that contain PCBs and potentially contain PCNs are polyurethane, acrylic and butyl sealants. PCBs and PCNs have not been used in modern silicone rubber sealants.

Sealants containing PCBs or PCNs have also been used in putty for windows. Sealants in buildings contain 5 to 30% of PCBs (Priha et al. 2005).

Due to the long lifetime of sealants in buildings of more than 30 to 60 years, a considerable share of these sealants/caulks may still be in use.

For the inventory, the former use of PCNs and PCBs in sealants for buildings and other constructions should be assessed. As a first step, the producers, users/industries and importers of sealants and materials for sealants should be interviewed to obtain information on the former use of PCNs and PCBs in sealants/caulks in the country (see questionnaire in Annex 2). This would include:

- The time when PCNs and PCBs have been used in sealants/caulks;
- Application areas of sealants/caulks containing PCNs and PCBs in the country;
- Known individual buildings and other constructions in which sealants/caulks containing PCNs or PCBs have been used.

If the use of PCNs or PCBs in sealants/caulks in the country or region has been confirmed, an inventory of impacted buildings and constructions built between 1940 and 1980 where sealants/caulks have been used should be compiled. The information on individual buildings should include the amount of remaining sealants and volumes of PCNs and PCB.

For buildings/constructions which are known to contain sealants with PCNs or PCBs, the history of the construction should be documented, in particular whether sealants have partly been removed due to aging or there have been and PCNs/PCBs remediation activities. As a result of remediation activities, such sealants may have been removed or covered by coatings to minimize releases of PCNs/PCBs. Indoor sealants containing PCBs may have been removed to reduce exposure; however the sealants outside of the buildings are often not removed. Such remediation activities should be assessed and documented for the respective buildings. Also the materials surrounding the sealants, e.g. concrete on both sides of the caulks or backfill insulation materials have been contaminated.

In a Tier III assessment, buildings and other constructions which possibly contain PCNs or PCBs should be monitored for the presence of PCNs and PCBs in sealants. X-ray fluorescence screening could be used for a pre-screening. Since such sealants may contain chlorinated paraffins, a positive detection of chlorine is not a final proof for the presence of PCNs or PCBs.

The assessment would also note contamination in the surroundings of buildings and construction in particular if sealants have partly been removed by abrasive blasting (e.g. sand/air-blasting).

6.4. PCNs in chloroprene rubber

PCNs have been used in chloroprene rubber until around 2000 (Yamashita et al. 2003; Yamamoto et al. 2016). Such chloroprene rubber has been used in rubber belts, rubber belts for printers and shock absorbing materials.

For an inventory the former use of PCNs and PCBs in chloroprene rubber for different uses should be assessed. As a first step the producers, users/industries and importers of chloroprene rubber should be interviewed to obtain information on the former use of PCNs and PCBs in the country (see questionnaire in Annex 3). This would include:

- The time span when PCNs and PCBs have been used in chloroprene and other rubbers;
- Application areas of chloroprene and other rubbers containing PCNs and PCBs in the country;
- The life span of the individual products;
- Known volumes of PCNs or PCBs in the different uses.

If the use of PCNs or PCBs in chloroprene and/or other rubbers in the country or region has been confirmed, further inventory activities should be initiated. Here the use with the highest share of PCNs and/or PCBs should be assessed for contemporary presence.

For the inventory, the volume of chloroprene rubber containing PCNs and the related materials currently in use and in stock should be recorded.

Exposure relevance should be considered for priority setting for further assessment and management.

In a Tier III assessment, conveyer belts or other suspected rubber materials should be measured for PCNs or PCBs. X-ray fluorescence screening could be used for a pre-screening for chlorine; however as untreated chloroprene rubber also contain chlorine (approx. 40%), a chlorine test is not helpful for determining the presence of PCNs or PCBs.

6.5. PCNs in wood preservatives

PCNs have been used in wood preservatives in the past. Higher chlorinated PCN mixtures were used in the 1920s to 1970s while lower chlorinated naphthalenes were used until 1987 (Jacobsson and Asplund 2000). Treated wood used in construction of buildings might still exist to a considerable extent while other wood might already have entered end of life.

In addition to PCNs, other POPs have been used in wood treatment such as pentachlorophenol (PCP and PCP-Na), DDT, dieldrin, endosufan, hexachlorocyclohexane/Lindane, mirex and PCBs. In an inventory of treated wood, all other POPs used for wood impregnation could be addressed and managed.

Stakeholders in the inventory should include institutes specialized for wood and treatment of wood, the wood and construction industry and the ministry of agriculture/forestry and construction.

In the initial assessment of an inventory of PCNs and other POPs in treated wood, the chemicals used in wood treatment in the history in the country should be retrieved from the respective institutions such as the ministry of agriculture or forestry and the ministry of construction as well as institutes and industries working with wood and treatment of wood. The following information should be gathered:

- The time span when PCNs (as well as PCP/PCP-Na, endosulfan, lindane/HCH, DDT, dieldrin, mirex and PCBs) have been used in wood treatment in the country;
- Application areas of treated wood for the individual POPs (e.g. construction, furniture, railway sleepers, electricity post and cross arms, fences);
- The life span of the individual products and the likely current presence;

• Known volumes of PCNs (as well as PCP/PCP-Na, endosulfan, lindane/HCH, DDT, PCBs and other listed POPs) in the different wood treatment uses.

In a second step, compile, assess, and verify the information as to what types of wood PCNs and other POPs have been used in wood treatment in the past; how much wood has been treated; and how much of the wood still remains. In addition to the use of PCNs/POPs as preservative, PCNs has also been used in paints on wood.

For the inventory, the total amount of treated wood should be estimated based on the use volume of PCNs and other POPs wood preservatives, the time when PCNs were used and the lifetime of the major applications.

Also the recycling and end of life treatment of wood should be assessed. It is of particular relevance that wood treated with PCNs, PCBs, PCP/PCP-Na and other POPs are not recycled into furniture (including particle boards) or as wood chips for bedding for food animals and other animals. Such recycling has resulted in the contamination of eggs (Brambilla et al. 2009). When assessing the quantities of wood treated with PCNs, PCBs, PCP and other POPs, information on recycling of such wood into wood bedding for food animals, production of toys and furniture (e.g. particle board, oriented strand board) should also be collected to determine approaches to prevent such recycling.

An assessment of thermal treatment of treated wood may be conducted to determine whether the treated wood is destroyed in specific waste wood incinerator with environmentally sound management of residues or it is destroyed together with virgin wood in biomass incinerator where often the ashes are recycled as fertilizer for agriculture or other land uses. Ashes from burning waste wood can be extremely contaminated with unintentional POPs including polychlorinated dibenzo-p-dioxins and dibenzofurans (PCDD/PCDF) with levels as high as 100 µg TEQ/kg for fly ashes in the dust filter (Bai et al. 2016).

6.6. PCNs in open applications not considered of contemporary relevance

Former uses of PCNs in this chapter are not considered relevant for inventory purposes since the related products have entered end of life decades ago and are in landfills or have been released to the environment. Since PCNs are partly releases from landfills (Environment Canada 2010, 2011) it might be useful to have a rough estimate how much PCNs and other POPs are disposed to landfills and their current and future relevance (Weber et al. 2011) also when considering that landfill mining is becoming more popular and might result in recovery of POPs (Torres et al. 2013).

6.6.1. PCNs in oils in open applications

PCNs have formerly been used in a range of oils in open or semi-open applications such as additives in lubrication oils in gear and machinery, cutting oils, engine oil additive and refracting index testing oils (IPCS 2001; Jakobsson and Asplund 2000, Haskoning 2002). Since those uses has ceased several decades ago, all or almost all of these oils have become wastes. Sites where such oils have been used and recycled in the 1930s to 1980s might be contaminated with PCNs and PCBs.

Minor amounts of PCNs might still be present in waste oils and through recycling, in particular in transformers. When conducting monitoring for PCNs in waste oils, it is recommended that PCBs and SCCPs are also measured together.

The sites where such oils have been produced or used in history might be contaminated with PCNs, PCBs, SCCPs and mineral oils. This should be addressed in the inventory of contaminated sites (see chapter 8).

6.6.2. PCNs in papers

PCNs have formerly been used in papers to attain waterproofing and flame resistance and in binders for papers (Jacobsson & Asplund 2000). Due to the relatively short half-life of impregnated papers, such materials have already entered end of life. The production sites of impregnated papers might have been contaminated with PCNs as well as other POPs such as

PCBs and PFOS. Those POPs potentially used in impregnated papers should be considered when undertaking an assessment of contaminated sites (see chapter 8).

6.6.3. PCNs in textiles

PCNs have formerly been used in textiles to attain waterproofing, flame resistance and protection against insects, moulds and fungi (Jacobsson & Asplund 2000). Due to the relatively short lifetime of textiles of 1 to 10 years (International Fabricare Institute 1988) such materials have already largely entered end of life. In most countries textiles end up in landfills.

The production sites of impregnated textiles for water proofing and flame retardation might have been contaminated with PCNs as well as other POPs such as PCBs, PFOS, HBCD, PBDEs and SCCPs. Those POPs potentially used in impregnated textiles should be considered when undertaking an assessment of contaminated sites (see chapter 8).

6.6.4. PCNs in battery separators

PCNs have formerly been used in separators in batteries before 1970s (Jacobsson & Asplund 2000). Due to the relatively short lifetime of batteries of less than 10 years, PCNs in this use have already entered end of life and have mainly be disposed to landfills or entered recycling.

The production sites of batteries in the 1930s to 1970s might have been contaminated with PCNs as well as other pollutants in particular heavy metals (e.g. cadmium, lead, mercury, zinc) (see chapter 8).

6.6.5. PCNs in specific military use

In addition to paints in ships (Redfield et al. 1952; see also chapter 6.2) PCNs have been used in some specific areas in military e.g. fog ammunition/smoke grenades (Generalstab Schweizer Armee 1945; EMPA 2006) and inert artillery and mortar projectiles (Hewitt et al. 2011; Clausen et al. 2004).

In 1940s it has been discovered that the use of PCNs in fog ammunition can result in large contamination of the environment and food animals (Generalstab Schweizer Armee 1945; EMPA 2006). Therefore this use most likely ended in the 1970s. Due to the relatively short lifetime of batteries of less than 10 years, PCNs in this use have already entered end of life and have mainly be disposed to landfills or entered recycling.

The soil at sites where such ammunition has been used might be contaminated with PCNs. Therefore at these sites PCNs and other pollutants related to military activities should be considered when undertaking an assessment (see chapter 8).

7. Inventory of unintentionally produced PCNs

7.1. Background and link to UNEP Toolkit

PCNs are unintentionally formed and released by thermal and other processes (Liu et al. 2014; UNEP 2012) and are subject to the requirements of Article 5 and Annex C to the Convention.

To assist Parties in the development of the inventories of the unintentionally produced POPs listed in Annex C to the Convention, the "Toolkit for Identification and Quantification of Releases of Dioxins, Furans and Other Unintentional POPs under Article 5 of the Stockholm Convention on Persistent Organic Pollutants (Toolkit)" has been developed (see http://toolkit.pops.int/).

PCNs are unintentionally formed together with other unintentional POPs such as PCDD/PCDF. PCDD/PCDF releases and are accompanied by releases of other unintentional POPs listed in Annex C, which can be minimized or eliminated by the same measures that are used to address PCDD/PCDF releases. When a comprehensive inventory of PCDD/PCDF is elaborated, it allows the identification of priority sources, setting of measures and development of action plans to minimize releases of all unintentional POPs. The Toolkit recommends, for practical reasons, that inventory activities be focused on PCDD/PCDF, as these substances are indicative of the presence of other unintentional POPs. They are considered to constitute a sufficient basis for identifying and prioritizing sources of all such substances as well as for devising applicable control measures for all Annex C POPs and for evaluating their efficacy.

For a number of sources such as waste incineration, other combustion processes or metal industries PCN emissions are reduced by the same measures applied to reduce PCDD/PCDF¹¹. For some specific processes more information is needed on the magnitude of PCN releases.

This chapter provides some information on some major sources of unintentionally produced PCNs. More information on inventories of unintentional POPs pursuant to Article 5 and Annex C can be found in the Toolkit (http://toolkit.pops.int/)

7.2. Unintentional PCNs in industrial PCB mixtures

Unintentional PCNs are present in technical PCB mixtures at levels between ca. 40 to 1300 mg/kg (Table 7-1). The levels of PCNs in PCB mixtures are below 1%.

Country	PCB mixture	PCB production	Mean PCN concentration	Amount of PCNs in	Reference
		(tonnes)	(mg/kg)	PCBs (kg)	
US	Aroclors	435,100	39	16,969	Yamashita et al. 2000
UK	Aroclors	66,748	39	2,603	Yamashita et al. 2000
Japan	Kanechlors	59,119	84	4,966	Yamashita et al. 2000
Germany	Clophens	123,552	95	11,737	Yamashita et al. 2000
France	Phenochlors	201,679	298	60,100	Yamashita et al. 2000
Former USSR	Sovol	100,000	730	73,000	Yamashita et al. 2000
CZ	Delors	21,500	171	3,677	Taniyasu et al. 2003
China	PCB-3	6,000	1,300	7,300	Huang et al. 2015
Total		1,013,698		180,352	

Table 7-1: Estimated unintentional production of PCNs from technical PCB mixtures

7.3. Unintentional PCNs in the production of chlorinated solvents

Unintentional POPs are formed in the production of chlorinated solvents where the smaller organochlorine compounds undergo condensation reactions and build-up of aromatic compounds including unintentional POPs (UNEP 2015b). High levels of unintentional POPs like hexachlorobenzene and PCNs are formed in the production of chlorinated solvents such as

¹¹ The reduction of PCNs by air pollution control measures can be expected slightly lower compared to reduction of PCDD/PCDFs due to the higher volatility of PCNs compared to PCDD/PCDFs as has been found for the PCBs (Sakuarai et al. 2003).

tetrachloroethylene, trichloroethylene and ethylene dichloride (Mumma and Lawless 1975; Weber et al. 2011; Zhang et al. 2015). A first total screening of unintentional POPs in the production of chlorinated methanes in China revealed the formation of high levels of PCNs and PCBs, leading to estimated unintentional PCN production of 427 kg/year (563 g TEQ/year) for 2010 (Zhang et al. 2015). High levels of hexachlorobutadiene (HCBD) can be formed in these processes (UNEP 2015b; UNEP 2017d).

In the production, solvents are distilled and the unintentional POPs are separated from the solvents. The distillation results in residues with high boiling points "heavy ends" including the unintentional POPs like PCNs, PCBs and HCBD (UNEP 2015b; Zhang et al. 2015).

For the inventory, factories producing chlorinated solvents or having produced chlorinated solvents in the past should be approached and inventories of distillation residues should be developed. This could include:

- The current and historic produced amount of distillation residues from these processes;
- The amount of PCNs and other POPs in the respective distillation residues (see Zhang et al. 2015);
- The current management of these residues including destruction or disposal practice;
- The historic management practice of these residues including destruction and disposal practice.

For a Tier II inventory the qualitative and quantitative information on the respective organochlorine solvent production should be gathered without doing actual measurement of POPs in the residues.

For Tier III inventory measurements of residues from chlorinated solvents should be analysed for PCNs and other unintentionally produced POPs.

7.4. Unintentional PCNs in the production of chlorinated paraffins

Chlorinated paraffins are produced by chlorination of C10–C30 n-alkanes from petroleum using molecular chlorine, either of the liquid paraffin or in a solvent, typically carbon tetrachloride. Depending upon the n-alkane feedstock, the reaction takes place at temperatures between 50 and 150 °C, at elevated pressures and/or in the presence of UV light (Kirk-Ottmer 1991).

A first assessment of unintentional POPs in chlorinated paraffins revealed that chlorinated paraffins can contain high levels of PCBs and PCNs as well as PCDFs (Takasuga et al. 2012a,b; UNEP 2013). The chlorination pattern of the PCBs and PCNs indicated that they had been formed by chlorination of biphenyl and naphthalene (Takasuga et al. 2012 b) and that they were likely present in the feedstock.

Total amount of unintentionally PCNs in the CP were 40 mg/kg, slightly lower compared to the PCB concentration (Takasuga et al. 2012 b).

For a Tier II inventory, factories producing chlorinated paraffins should be approached for information including:

- The amount of PCNs and other unintentional POPs in the chlorinated paraffin products;
- The amount of PCNs and other unintentional POPs in residues from chlorinated paraffin production;
- The current and historic amount of residues;
- The current management of these residues including destruction or disposal practices;
- The historic management practice of these residues including destruction and disposal practices;

For Tier III inventory products and residues from the respective producers should be analysed for PCNs and other unintentionally POPs.

7.5. Unintentional PCNs in the production of chlorine

High levels of PCNs have been formed during production of chlorine via chloralkali electrolysis formed together with PCDD/PCDFs and other unintentional POPs (Brack et al. 2003; Kannan et al. 1998; Weber et al. 2008). The highest levels of unintentional POPs were formed from chloralkali processes using graphite electrodes in particular when they use pitch-binders produced from coal tar containing high levels of polyaromatic hydrocarbons which were chlorinated during this process and served as precursors (Otto et al. 2006). Since naphthalene is present in coal tar in an order of magnitude higher than dibenzofuran, the levels of PCNs in such residues from chloralkali electrolysis can be considerably higher than that of dibenzofuran

Most chloralkali electrolysis has stopped the use of graphite electrodes more than 20 years ago. Therefore the unintentional POPs production in these industries has been reduced with significantly lower emission factors for PCDD/PCDF (UNEP 2013). It is not known to which extent such processes produce PCNs.

For a Tier II inventory qualitative and quantitative information on the respective chloralkali sector should be gathered without doing measurement of POPs in the residues. The information could include:

- Amount of residues generated by chloralkali production per year;
- Available data on pollutants in the residues;
- Historic residues from chloralkali production with emphasize on sludges from graphite electrodes;
- Treatment of the residues including thermal treatment and disposal.

For Tier III inventory measurements of residues could be analysed for PCNs and other unintentional POPs.

7.6. Unintentional PCNs in thermal processes

PCNs are formed together with PCDD/PCDFs in thermal processes such as incineration or metal industries by the same mechanism (Imagawa et al. 2001; Weber et al. 2001). The total concentration of PCNs in waste incineration are in the same order of magnitude as PCDD/PCDFs with somewhat higher levels of PCNs in the gas phase (Takasuga et al. 2004) and similar levels in fly ash (Imagawa et al. 2001). Preliminary emission factors are compiled for major thermal sources in Table 7-2.

Table 7-2: Preliminary emission factors of unintentionally PCNs from some measured sources

Sources (release vector)	Emission factor (µg/t)	References
PCBs (technical mixture)	39,000,000 -	Yamashita et al (2000); Huang et
	1,300,000,000	al. (2015)
Chlorinated paraffins (product)	40,000,000	Takasuga et al. (2012b)
Tetrachloromethane production (waste)	4,750,000	Zhang et al. (2015)
Iron ore sintering (air)	14–1749	Liu et al. (2012d)
Electric arc furnace (air)	1970–4475	Liu et al. (2012c)
Cement kiln (air)	242	Liu et al. (2011)
Secondary copper smelting (air)	141–9154	Ba et al. (2010), Nie et al. (2012a)
Secondary aluminum smelting (air)	575–13610	Ba et al. (2010)
Secondary zinc smelting (air)	3431	Ba et al. (2010)
Secondary lead smelting (air)	1336	Ba et al. (2010)
Primary copper smelting (air)	11.2–69.0	Nie et al. (2012a)
Primary magnesium smelting (air)	3329	Nie et al. (2011)
Coking process (air)	5.1-50.3	Liu et al. (2010)
Thermal wire reclamation (air)	2715–8650	Nie et al. (2012b)
Municipal solid waste incineration (air)	71–53253	Guo et al. (2008): Takasuga et al. 2004
Municipal solid waste incineration (ash/waste)	1-2000	Noma et al (2004); Imagawa et al (2001)

UNEP/POPS/COP.8/INF/19

Municipal solid waste incineration (slag)	0.1 - 1	Noma et al (2004);
Medical waste incineration (air)	981	Guo et al. (2008)
Medical waste incineration (ash/waste)	5400	Helm et al. (2003)
Hazardous waste incineration (air)	269-5763	Guo et al. (2008)

8. Inventory of sites contaminated by PCNs

8.1. Scope and background information

In accordance with the provisions of Article 6 (1) (e), Parties shall endeavour to develop appropriate strategies for identifying sites contaminated by chemicals listed in Annex A, B or C. Creating and maintaining an inventory and database of sites contaminated by POPs¹² is an important step for a regulatory agency in formulating a strategy for the management of contaminated sites.

This chapter aims at giving step-by-step guidance for identifying and establishing an inventory of sites contaminated by PCNs in a tiered approach.

The inventory team is recommended to consider the step-by-step approach of UNIDO's "Persistent Organic Pollutants: Contaminated Site Investigation and Management Toolkit" (UNIDO 2010), which contains the identification of POP-contaminated sites (not specific to PCNs), assessing related risks and setting priorities. Chapter 10 of the UNEP's "Toolkit for Identification and Quantification of Releases of Dioxins, Furans and Other Unintentional POPs under Article 5 of the Stockholm Convention on Persistent Organic Pollutants" contains useful information although PCNs have not yet been specifically included in the toolkit.

The inventory should compile information collected during the site investigation from Module 2, preliminary site investigation, stage 1 and/or stage 2, of the UNIDO Toolkit. This information includes the site profile, past and present activities, spill releases, and site owners.

Contaminated sites might be generated during the entire lifecycle of POPs, including their production, manufacturing of products containing POPs, use, recycling and their end-of-life.

Landfills at current and former production sites and sites where PCN have been used in production might contain PCNs and landfills may be the ultimate destination of PCN-containing materials. Environment Canada detected PCNs in landfill leachates and in landfill gas (Environmental Canada 2010; Environment Canada 2011).

To carry out the inventory of contaminated sites, the team is expected to use the information collected through activities described in chapters 4 to 7 and in particular examine the solid waste management of the (former) producers of PCNs (chapter 4), formulators of PCN products and the management of open and closed applications (chapter 5 and 6) in the country.

A site is generally considered contaminated by POPs when the concentration of one or more contaminants exceeds the regulatory criteria or poses a risk to humans and/or the environment. Since currently no regulation limits for PCNs in soil exist, contamination might be compared with regulatory limits for PCBs. Above the provisional low POPs content of [10 mg/kg or 50 mg/kg] for PCNs (UNEP 2017b), soil would be considered POPs waste.

8.2. Planning the inventory (Step 1)

Information from the identified relevant sectors (chapters 3 to 7) could be used to identify sites potentially contaminated by PCNs and then set priorities for securing and possibly for remediation.

The first step focuses on defining the scope of the inventory and developing a work plan (see chapter 3.1.).

An inventory of sites contaminated by PCNs should include an assessment of releases and related contamination along the life cycle (see Table 8-1), namely:

- · Former production sites of PCNs;
- Former production sites of products containing PCNs;
- Sites where PCNs containing products were used;
- End-of-life treatment sites (e.g. recycling sites; landfills and open burning sites).

¹² It is recommended to integrate the POPs contaminated site database in a general database on contaminated sites.

Appropriate members of the inventory task team need to be selected to conduct the inventory of this sector. Specific stakeholders for the inventory of PCNs are listed in Table 3-1. The core inventory team could be extended as appropriate. The NIP coordinator or task team leader can decide which stakeholder would be included in an inventory team and which stakeholder would just be contacted for an interview or with a questionnaire.

Identification of stakeholders

Identification of stakeholders could consider all those listed in Table 3-1, in addition to personnel from local government such as municipal wastewater treatment plants, those responsible for disposal of biosolids, farmers, landfill owners, and the general public.

Authorities and other stakeholders that might provide valuable information on identified contaminated sites that might contain PCNs (and PCBs):

- Environmental protection agencies;
- Ministries of environment;
- Ministries of industry;
- Municipal authorities;
- State governments;
- (Former) producers of PCNs;
- Paint, rubber, paper producing companies;
- Wood treatment companies;
- Property development companies.

Environmental contamination from releases from processes and deposits can affect air, water/sediments and land as well as biota including food. Therefore, the investigation is necessary to identify the relevant sectors involved, manufacturing and wastes being disposed, biosolids application, methods of waste disposal or treatment, and recycling and related waste disposal locations and related releases.

Sites potentially contaminated by PCNs are listed in Table 8-1 below. The step-by-step approach in the *Contaminated Site Toolkit* (UNIDO 2010) can then be followed to systematically identify such sites, keep records, develop a registration system, and perform risk assessment and prioritization for the management of the sites contaminated by PCNs.

8.3. Choosing data collection methodologies and collecting data (Steps 2 and 3)

8.3.1. Tier I: Initial assessment of sites potentially contaminated with PCNs

The expected output of the initial assessment includes:

- List of relevant stakeholders in the country;
- Compilation of information on sites (potentially) contaminated by PCNs;
- List of locations of sites potentially contaminated by PCNs;
- Compilation of gaps from Tier I assessment to be addressed by Tier II.

In the first step an overview of information on sites potentially contaminated by PCNs would be compiled (internet and literature survey and phone interviews).

Contamination at (former) production sites of PCNs

Major POPs contaminated sites are at and around respective POPs production sites (Kocan et al. 2001; USEPA 2016; Weber et al. 2008; Vijgen et al 2011). Most companies having produced PCNs historically have stopped production decades ago. Some companies might still continue to produce PCNs for the exempted uses as intermediate for the production of fluorinated naphthalenes. High releases and contamination at (former) PCNs production sites to air (25–2900 ng/m³) water (up to 5500 ng/l) and soil (up to 1300 mg/kg) has been reported (USEPA

1977; IPCS 2001). This indicates past pollution and possible current contamination at and around PCNs production sites.

From recent monitoring it is known that for former production companies of PCBs - having similar volatility as PCNs - the production sites and surroundings can be highly contaminated (Donato et al. 2006; Kocan et al. 2001; USEPA 2016; Wimmerova et al. 2015). It has been found that the wider environment around such production sites has been contaminated including the food chain in the local surroundings (Turrio-Baldassarri 2007, 2009) with elevated levels reported in humans (Turrio-Baldassarri et al. 2008; Wimmerova et al. 2015).

The largest volume of POPs at former production sites are normally stored at landfills from the disposal of production waste (Götz et al. 2012; Weber et al. 2011; Vijgen et al. 2011).

Therefore for former production sites of PCNs the major assessments would include the production site, the related landfills, river sediments and soils in the surrounding. Also the food chain in the area with a radius of ca. 10 km¹³ would be assessed for PCN contamination and exposure risk (See Table 8-1).

Sites where PCNs have been used

Contamination by POPs is found at and around factories where the respective POPs have been used for the manufacturing of goods or used within production processes. Therefore factories which have used PCNs in the manufacturing of equipment such as production of transformers and capacitors/condensers or used in production processes such as cutting oils can have resulted in contamination at and possibly around the site (USEPA 1977; see Table 8-1).

From the removal of PCBs containing paints from bridges and other metal construction it is known that related PCBs contamination of the wider environment has occurred (Jartun et al. 2009; ELSA 2016). PCNs have also been used for paints on metal construction and therefore at sites where such paints are removed, e.g. by sand blasting or air blasting, PCNs contaminated sites can be generated. Contaminated sites might be at ship yards where paints of ships are, or have been, removed which is normally done by abrasive blasting with related release of pollutants.

Furthermore military areas can be contaminated with PCNs where fog ammunition and inert artillery or mortar projectiles with PCNs have been used (Clausen et al. 2004; Hewitt et al. 2011; Generalstab Schweizer Armee 1945). While the majority of use of such PCN-containing ammunition might have taken place on specific military areas, the fog ammunition has partly been used outside military areas in the past (Generalstab Schweizer Armee 1945).

Please note: For most of uses of PCNs also other POPs has been used in particular PCBs (e.g. transformers, capacitors, paints, cutting oils) or PCP (wood treatment) or DDT (ship paint). Therefore at the respective potentially contaminated sites all POPs which have potentially contributed to contamination would be monitored.

Sites where waste containing PCNs have been disposed of

Dump sites and landfills where PCNs containing waste has been disposed are potentially contaminated. Environmental Canada detected PCNs in all assessed landfill leachates (Environment Canada 2010). Higher contamination is expected at landfills from (former) production and use sites and related landfills and would be assessed as priority sites.

In addition some production waste of certain organochlorine production processes can contain high levels of unintentional PCNs. Particular high levels of PCNs were and are generated in certain organochlorine solvent productions such as chloromethanes, trichloroethene or tetrachloroethene (Lysychenko et al. 2016; UNEP 2015b; Zhang et al 2015) or in chloralkali production (Brack et al 2003; Kannan et al. 1998). Therefore landfills and dump sites where waste from organochlorine solvent productions or chloralkali electrolysis has been disposed can be considered PCN contaminated. The level of contamination depends on the volumes of

¹³ Higher PCB levels were detected in humans up to 50 km in the prevailing wind direction of a former PCB factory (Wimmerova et al. 2013). Therefore at least 10 km around production plants and related landfills should be assessed for impact on the environment and the food chain.

disposed waste and the respective disposal practice in the past. The sites are also contaminated with other unintentional POPs such as HCB, PeCBz, PCDD/F and HCBD (Lysychenko et al. 2015; UNEP 2015b).

Table 8-1: Potential PCN-contaminated sites along the life cycle of PCNs

Live cycle stage; Sector	Activities	Locations (potential other POPs/PBT)		
PCN production	(Former) Production	Production site (other POPs produced at the site and UPOPs)		
	Disposal of waste from PCNs production	Landfills related to waste from production (other POPs produced at the site and UPOPs)		
	Former water discharge from production sites	River sediment and flood plains related to releases from production site (other POPs produced at the site)		
Sites where PCNs have been used in production (ca. 1930s to 1990s)	Production of transformer and condenser	Site of production; Landfill site of related wastes; Impacted surface waters (sediment and flood plains) (PCBs)		
	Production of chloroprene/Neoprene industry (formerly) using PCNs (used until early 2000)	Site of production; Landfill site of related wastes; Impacted surface waters (sediments and flood plains)		
	Production of paints and coatings	Sites of production (PCBs; SCCP; heavy metals)		
	Production of impregnated textiles and paper	Site of production; Landfill site of related wastes; (PCBs; PFOS; SCCP)		
	Other uses of PCNs in production processes (cutting oils, heat exchange oils; lubricants; solvents in chemical production)	Sites where PCNs were used in these productions Landfill site of related wastes; (PCBs; SCCP)		
	Wood treatment	Wood treatment sites (PCP; endosulfan; HCH; DDT; mirex)		
Use of PCN- containing materials	Paints for buildings, bridges, towers and other metal construction and related removal	Sites where PCN paints have been used and have been removed. Soil impacted from buildings, bridges (PCBs, lead, Cd)		
	Ship painting and paint removal	Docks where ships were painted and repainted (PCBs; DDT; Sn-organics)		
	Use of PCNs in smoke grenades, fog ammunition and artillery and mortar projectiles.	Soil/environment at military sites where smoke grenades, inert artillery and mortar projectiles were used.		
Unintentional PCNs (specific productions)	Chlorinated solvent production and related residues ("HCB waste" containing PCNs)	Disposal sites of residues from chlorinated solvent production and EDC production (HCB; HCBD; PCDD/F)		
	(former) chloralkali production	Chloralkali sites and sites were residues where disposed (e.g. graphite electrode sludge) (PCDD/F)		
End-of-life treatment	Electric Arc furnaces treating PCNs (and PCBs) painted scrap	Recycling areas and landfills with deposited wastes (PCBs)		
	Ship scrapping/dismantling	Ship scrapping areas (PCBs; DDT; Sn-organics)		
	Open burning or non-BAT incineration of PCNs-containing waste	Related sites and sites were residues/ashes are disposed		
	Former application of PCN impacted sludge	Application/agricultural land		

8.3.2. Tier II: (Preliminary) Inventory of sites potentially contaminated by PCNs

The expected output of the initial assessment of PCNs contaminated sites includes:

• Gathering information on individual site type in the country in particular sites of (former) production and use;

- Detailed locations of potentially contaminated sites (GIS);
- Information by site visits of selected potentially contaminated sites;
- Information on the potentially PCN contaminated sites allowing prioritisation;
- Information on possible human exposure (e.g. if measurement of PCNs in food animals exist similar to the assessment around PCB production and use sites (Turrio-Baldassarri et al. 2007, 2008, 2009, Weber et al. 2016);
- Compilation of gaps from Tier II assessment to be possibly addressed by Tier III.

Information would be collected by direct contacts, by questionnaire approach or by site visits from (selected) sites listed in Table 8-1.

Site investigation, comprising preliminary site investigation (PSI) and detailed site investigation (DSI), provides valuable information on a site, including:

- The nature and location of contaminants with respect to the soil and groundwater table;
- Potential pathways for contaminant migration;
- The location of nearby sensitive receptors;
- Potential for direct human exposure to the contaminants;
- Potential of food and feed contamination.

Carrying out the PSI stages 1 and 2 for those locations of potential PCN contamination listed in Table 8-1 is suggested for the purposes of the inventory.

The objective of PSI stage 1 is to gather sufficient information to estimate the likelihood of POPs contamination that may be present at a site. Sampling relevant environmental media and investigations of subsurface conditions are not required at this stage.

A PSI stage 1 includes the following activities (see Contaminated Site Toolkit (UNIDO 2010)):

- **Historical review:** review of a site's historical use and records to determine current and past activities or uses. This would include information such as:
 - o How long have PCNs been produced or used at the site?
 - Often PCBs have been used for the same purpose as PCNs and therefore a transformer or capacitor factory or other uses where PCBs have been used in the same application (e.g. cutting oils, paints, paper). Here PCN and PCB contamination should be assessed.
 - Information on accidents and spills;
 - Practices and management relating to potential contamination at the site and at adjacent sites (including related landfills or thermal treatment of wastes);
 - Waste water treatment;
 - o Possible releases to surface water and related sediment and flood plain contamination.
- Site visits: one or more walk-through site visits to verify and complete the information gathered during the literature review for indicators or presence of contamination; in these site visits the also possible exposure to livestock, fish and humans in the vicinity would be noted.
- **Interviews:** interviews to verify and complete information by asking current or former owners, occupants, neighbours, managers, employees, and government officials who can, with reasonable attempts, be contacted about information on activities that may have caused contamination.

It should be noted, however, that while the information that is required in PSI stage 1 might be accessible in industrial countries, it is not always available or accessible in developing countries.

One outcome of Tier II assessment would also be a gap assessment of further information needed for selected sites and a prioritization of possible Tier III assessment of selected sites (in particular considering the source strength of sites and the risks to humans).

8.3.3. Tier III: In depth inventory of potentially PCN contaminated sites

Tier III would include PSI stage 2 assessments and measurements of PCN (and possibly PCB) contamination if such studies can be conducted (see *Contaminated Site Toolkit* (UNIDO 2010)).

PSI stage 2 would be conducted only if stage 1 indicates that there is a likelihood of PCN/POP contamination at the site or if there is insufficient information to conclude that there is no potential for PCN/POP contamination. The objective of stage 2 is to confirm the presence or absence of the suspected contaminants identified in stage 1 and to obtain more information about them. To achieve this objective, site investigators would carry out the following activities:

- Development of a conceptual site model;
- Development of a sampling plan;
- Sampling of relevant environmental media laboratory or field instrumental analysis of sampled and selected environmental media for substances that may cause or threaten to cause contamination.

Key elements of a conceptual site model include:

- Site history and setting;
- Potential contaminants of concern contaminant properties and behaviour;
- Potential areas of environmental concern (Source Zones);
- Geology and stratigraphy;
- Regional and local;
- Overburden sedimentary, glaciology, depositional processes;
- Bedrock fracture networks, representative elementary volume;
- Hydrogeology and surface waters;
- Aguifers and aguitards;
- Groundwater levels and elevations;
- Hydraulic gradients and velocities;
- Boundaries;
- Plumes and pathways;
- Groundwater and vapour;
- Environmental transport and attenuation processes:
- Receptors (animals and humans) and risk.

8.4. Managing and evaluating data (Step 4)

The information on the different potentially PCN contaminated sites would be compiled and evaluated. The compilation would best be done according to the life cycle of PCNs (Table 8-1).

The contaminated sites data would best be included in a national contaminated site database. If such a database does not exist then the different POPs contaminated sites might be compiled in one national database (PCBs, PCDD/F, PCNs, PFOS, POP-Pesticides etc.) and be used as basis to develop an overall database of contaminated sites in the country.

Based on the data collected, a conceptual site model (CSM) can be developed to establish the relationship between the contaminants, exposure pathways and receptors. The CSM, which would be developed at the very beginning of PSI stage 2, identifies the zones of the site with different contamination characteristics (i.e., whether contaminants in the soil are likely to be at the surface or at deeper levels, distributed over an entire area or in localized "hot spots" such as landfills).

Exposure pathways and receptors would be identified, where appropriate, for both current and future uses of the site. The CSM is based on a review of all available data gathered during stage 1, and would be continuously modified as more information becomes available during stage 2 and the detailed site investigation. See *Contaminated Site Toolkit* (UNIDO 2010).

Clearly, the accuracy of the information gathered and analysed during the investigation is vitally important because it forms the basis for the risk assessment phase, for making decisions on the need for, and type of, securing and remedial action and, eventually, for the design and implementation of necessary actions.

During a site investigation, every item of information collected must be recorded properly in words, along with photographs of the site and the surrounding area (depending on the size of the site). Reporting is essential for each stage of the investigation as site-specific information is invaluable to decision makers in their efforts to protect the environment and human health.

It is suggested that contaminated site inventories would be established on national level. Data collection and compilation, data management, and evaluation could refer to the *Contaminated Site Toolkit* (UNIDO 2010).

8.5. Reporting (Step 5)

Reporting is essential for each stage of the investigation as site-specific information is invaluable to decision-makers in their efforts to protect human health and the environment and to understand the related risks.

Relevant findings would be included in the national contaminated sites database and in the NIP report. Also further activities needed for assessing and possibly securing or cleaning of contaminated sites would be include in the NIP.

Information which might be compiled for individual (relevant) contaminated sites would be included in the inventory report and in the national contaminate site database.

The PSI stage 1 report would identify potential contamination:

- Potential source of contamination;
- Potential contaminants of concern;
- Areas of potential environmental concern (potential lateral extent, vertical extent and media).

If for (selected) sites a PSI stage 2 assessment has been conducted, a report would identify contamination and potential contamination including:

- Source of contamination;
- Contaminants of concern (i.e. types of POPs);
- Areas of environmental concern (potential lateral extent, vertical extent, media);
- Recommendations for action.

For further information on reporting, refer to the *Contaminated Site Toolkit*.

The inventory of contaminated sites could include:

- Types and quantities of PCNs and PCN-containing materials disposed;
- Other pollutants at the site;
- The names and addresses of entities responsible for disposal of PCNs and PCNcontaining materials; The names and addresses of entities responsible for disposal of other pollutants at the site;
- Details of the treatment of waste before disposal;
- Records of site contamination;
- Details of the clean-up process (if any) once a site has been registered as being contaminated;
- Information on the monitoring of contaminated sites;
- Records of on-going monitoring and research.

As mentioned above, a contaminated site management policy requires established "maximum permissible levels" and "levels of concern" (values that trigger action) in corresponding media such as e.g. soil, sediment or water. Such permissible levels are, however, not established for PCNs at the national or international level. Therefore for the time being, levels at PCN contaminated sites might be compared to background levels and other contaminated sites reported in literature (Krauss and Wilcke 2003; Schuhmacher et al. 2004). For further assessment of exposure risk and possible needed securing or remediation activities such "maximum permissible levels" and "levels of concern" would need to be defined. For this toxicological information on PCNs would be consulted (IPCS 2001).

REFERENCE

AGIR (Arbeitsgruppe Interventionswerte und Risikobeurteilung) (2013) Faktenblatt "Belastungen des Bodens durch PCB in Freibädern". Fachstellen Bodenschutz Schweizer Kantone. 23.01.2013.

AMAP (2004). Arctic Monitoring and Assessment Programme 2002 Persistent Organic Pollutants in the Arctic. Oslo, Norway, 2004.

Ba T, Zheng MH, Zhang B, Liu WB, Su GJ, Liu GR, Xiao K (2010) Estimation and congener-specific characterization of polychlorinated naphthalene emissions from secondary nonferrous metallurgical facilities in China. Environ. Sci. Technol. 44, 2441–2446.

Bai S-T, Chang S-H, Duh J-M, Sung F-H, Suc J-S, Chang M-B (2016) Characterization of PCDD/Fs and PCBs emitted from two woodchip boilers in Taiwan. 36th International Symposium on Halogenated Persistent Organic Pollutants. 28. August to 2. September 2016, Firenze, Italy.

Behnisch P (1997) Nicht-, mono- und di-ortho-chlorierte Biphenyle (PCB), Dissertation der Fakultät für Chemie und Pharmazie der Eberhard-Karls-Universität Tübingen, Band 321, UFO Atelier für Gestaltung & Verlag Allensbach, ISBN 3-930803-20-8, (in German)

Beland FA, Geer RD (1973) Identification of chlorinated naphthalenes in halowaxes 1031, 1000, 1001, and 1099. J. Chromatogr. 84, 59-65.

Bell L, Weber R, De Borst B, Paun MC, Holoubek I, Watson A, Vijgen J (2016) Assessment of POPs contaminated sites and the need for stringent soil standards for food and feed safety. Working document for Stockholm Convention Expert meeting on BAT/BEP and Toolkit 25-27 October 2016, Bratislava, Slovakia.

Bidleman T F, Helm P A, Braune B M, Gabrielsen G W (2010). Polychlorinated naphthalenes in polar environments – A review. Science of the Total Environment 408, 2919–2935.

Brack W, Kind T, Schrader S, Möder M, Schüürmann G (2003) Polychlorinated naphthalenes in sediments from the industrial region of Bitterfeld. Environ Pollut. 121(1), 81-85.

Brambilla G, Fochi I, De Filippis SP, Iacovella N, di Domenico A (2009) Pentachlorophenol, polychlorodibenzodioxin and polychlorodibenzofuran in eggs from hens exposed to contaminated wood shavings. Food Addit Contam Part A Chem Anal Control Expo Risk Assess. 26(2), 258-264.

Brinkman U A Th, Reymer H G M (1976) Polychlorinated Naphthalenes, Journal of Chromatography, 127, 203-243.

Brinkmann U A Th, De Kok A (1980) In: Halogenated biphenyls, terphenyls, naphthalenes, dibenzo-dioxins and related products (editor Kimbrough R), pp. 1-40, Amsterdam.

Bruggeman WA, Van der Steen J, Hutzinger O (1982) Reversed-phase thin-layer chromatography of polynuclear aromatic hydrocarbons and chlorinated biphenyls. Relationship with hydrophobicity as measured by aqueous solubility and n-Octanol partition coefficient. L. Chromatogr. 238, 335-346. BUWAL (Bundesamt für Umwelt, Wald und Landschaft Switzerland) (2000) Praxishilfe PCB-Emissionen beim Korrosionsschutz. Vollzug Umwelt. VU-5018-D.

China (2011) Submission of information specified in Annex E to the Stockholm Convention pursuant to Article 8 of the Convention on PCNs from China.

Clausen J, Robb J, Curry D, Korte N (2004) A case study of contaminants on military ranges: Camp Edwards, Massachusetts, USA. Environ Pollut 129 (1), 13-21.

Crookes MJ, Howe PD (1993) Environmental hazard assessment: halogenated naphthalenes. Garston, United Kingdom Department of the Environment, Building Research Establishment, Directorate for Air, Climate and Toxic Substances, Toxic Substances Division (TSD/13).

de Alencastro LF, Prélaz V, Tarradellas J (1984) Contamination of silos in Switzerland by PCB residues in coatings. Bulletin of Environmental Contamination and Toxicology 33, 270–276.

Donato F, Magoni M, Bergonzi R, Scarcella C, Indelicato A, Carasi S, Apostoli P (2006) Exposure to polychlorinated biphenyls in residents near a chemical factory in Italy: the food chain as main source of contamination. Chemosphere 64(9), 1562-1572.

Eklund B, Eklund D (2014) Pleasure Boatyard Soils are Often Highly Contaminated. Environmental Management 53, 930–946.

ELSA (2016) PCB in der Elbe – Eigenschaften, Vorkommen und Trends sowie Ursachen und Folgen der erhöhten Freisetzung im Jahr 2015. Behörde für Umwelt und Energie Hamburg, Projekt Schadstoffsanierung Elbsedimente.

EMPA (2006) Flammschutz mit unbekannten Folgen. Medienmitteilung 2. Oktober 2006.

Environment Canada (2010) Sampling Chemicals Management Plan Substances from Municipal Solid Waste Landfills. Unpublished report. Gatineau (QC): Environment Canada, Waste Reduction and Management Division.

Environment Canada (2011) Risk Management Approach for Polychlorinated Naphthalenes (PCNs). Government of Canada, July 2 2011.

ESWI (2011) Study on waste related issues of newly listed POPs and candidate POPs. Study on behalf of the European Commission, DG Environment, Final Report, 13 April 2011.

Falandysz J (1998) Polychlorinated naphthalenes: an environmental update. Environ Pollut 101, 77–90.

Falandysz L (2003) Chloronaphthalenes as food-chain contaminants: a review. Food Additives and Contaminants, pp. 1–20.

Falandysz J, Chudzynski K, Takekuma M, Yamamoto T, Noma Y, Hanari N, Yamashita N (2008) Multivariate analysis of identity of imported technical CN formulation. J. Environm. Sci. Health Part A, 43, 1381–1390.

Generalstab Schweizer Armee (1945) Bericht des Chefs des Generalstabes der Armee an den Oberbefehlshaber der Armee über den Aktivdienst 1939-1945. Pp 322-326.

Götz R, Sokollek V, Weber R (2013) The Dioxin/POPs legacy of pesticide production in Hamburg: Part 2: Waste deposits and remediation of Georgswerder landfill. Env Sci Pollut Res. 20, 1925-1936.

Griggs C, Bellrichard SJ (2011) Characterizing PCB contamination in Painted Demolition Debris: The "Painted History" at the Iowa Army Ammunition Plant. US Army Corps of Engineers.

Hayward D (1998) Identification of bioaccumulating polychlorinated naphthalenes and their toxicological significance. Environmental research 76(1), 1–18.

Helm P A, Bidleman TF (2003) Current Combustion-Related Sources Contribute to Polychlorinated Naphthalene and Dioxin-Like PCB Levels and Profiles in Air in Toronto, Canada. Environ. Sci. Technol. 37, 1075-1108.

Hewitt A D, Jenkins T F, Bigl S R, Clausen J L, Craig H, Walsh M E, Martel R, Nieman K (2011) EPA federal facilities forum issue paper: Site characterization for munitions constituents.

Hogarh JN, Seike N, Kobara Y, Masunaga S (2012) Atmospheric polychlorinated naphthalenes in Ghana. Environ. Sci. Technol 46:2600–2606.

Hogarth JN (2016) Presentation at The 9th PCB Workshop, Oct. 9-13 2016, Kobe, Japan.

Huang J, Yu G, Yamauchi M, Matsumura T, Yamazaki N, Weber R (2015) Congener-specific analysis of polychlorinated naphthalenes (PCNs) in the major Chinese technical PCB formulation from a stored Chinese electrical capacitor. Environ Sci Pollut Res Int. 22(19):14471-14477.

IISD (International Institute for Sustainable Development) (2015) Summary of the Meetings of the Conference of the Parties to the Basel, Rotterdam and Stockholm Conventions: 4-15 May 2015. Earth Negotiation Bulletin Vol. 15 No. 230, 19. May 2015.

Imagawa T, Lee CW (2001) Correlation of polychlorinated naphthalenes with polychlorinated dibenzofurans formed from waste incineration. Chemosphere. 44(6), 1511-1520.

International Fabricare Institute (1988) Fair Clames Guide for Consumer Textile Products. ANSI/IFI 1-1988.

IPCS (2001) Chlorinated Naphthalenes. Concise International Chemical Assessment Document 34 World Health Organization. Geneva, 2001. ISBN 92-4-153034-0.

Jakobsson E, Asplund L (2000). Polychlorinated Naphthalenes (CNs). In: J. Paasivirta, ed. The Handbook of Environmental Chemistry, Vol. 3 Anthropogenic Compounds Part K, New Types of Persistent Halogenated Compounds. Berlin, Springer-Verlag.

Japan Ministry of Economy, Trade and Industry, Chemical Council (1979) Safety guideline chapter The regulation of polychlorinated naphthalenes and hexachlorobenzene (in Japanese).

Jartun M, Ottesen RT, Steinnes E, Volden T (2009) Painted surfaces--important sources of polychlorinated biphenyls (PCBs) contamination to the urban and marine environment. Environ Pollut. 157(1), 295-302.

Johnsen A, Engoy T (1999) Contamination from marine paints – a Norwegian perspective. RTO MP 39.

Justitia (2016) Monsanto Co. v. Miller. MONSANTO COMPANY, Defendant-Appellant, v. Robert MILLER, Phyllis Miller, Stephen Miller, and Beverly Miller, Plaintiffs-Appellees. 455 N.E.2d 392 (1983) No. 1-783A213. http://law.justia.com/cases/indiana/court-of-appeals/1983/1-783a213-6.html

Kannan K, Imagawa T, Blankenship AL, Giesy JP (1998) Isomer-specific analysis and toxic evaluation of polychlorinated naphthalenes in soil, sediment and biota collected near the site of a former chloralkali plant. Environ. Sci. Technol. 32:2507–2514.

Kannan K, Yamashita N, Imagawa T, Decoen W, Khim J S, Day R M, Summer C L, Giesy J P (2000) Polychlorinated naphthalenes and polychlorinated biphenyls in fishes from Michigan waters including the Great Lakes. Env. Sci. technol. 34:566–572.

Kirk-Othmer (1991) Encyclopedia of Chemical Technology. 4th ed. Volumes 1: New York, NY. John Wiley and Sons.

Knechthofer L (2009), Schweiz, Ein Fünftel der Bäder ist mit PCB belastet, Kommunalmagazin, Bauen und Bauten, Nr. 2 2009. www.friedlipartner.ch/file/download/456/0902_KM_PCB.pdf

Kocan A, Petrik J, Jursa S, Chovancova J, Drobna B (2001) Environmental contamination with polychlorinated biphenyls in the area of their former manufacture in Slovakia. Chemosphere 43(4-7), 595-600.

Kohler M, Tremp J, Zennegg M, Seiler C, Minder-Kohler S, Beck M, Schmid P (2005) Joint sealants: an overlooked diffuse source of polychlorinated biphenyls in buildings. Environmental Science & Technology 39(7), 1967 1973.

Korucu MK, Gedik K, Weber R, Karademir A, Kurt-Karakus PB (2015) Inventory development of perfluorooctane sulfonic acid (PFOS) in Turkey: challenges to control chemicals in articles and products. Environ Sci Pollut Res Int. 22, 14537-14545.

Krauss M, Wilcke W (2003) Polychlorinated naphthalenes in urban soils: analysis, concentrations, and relation to other persistent organic pollutants. Environmental Pollution 122, 75–89.

Landesinstitut für Bauwesen NRW (2003) PCB in Gebäuden – Nutzerleitfaden.

Lee S C, Harner T, Pozo K, Shoeib M, Wania F, Muir D C G, Barrie L A, Jones K C (2007) Polychlorinated naphthalenes in the global atmospheric passive sampling (GAPS) study. Environ. Sci. Technol. 41, 2680-2687.

Lei Y D, Wania F, Shiu W Y (1999) Vapour pressures of the polychlorinated naphthalenes. J Chem Eng Data 44, 577–582.

Lehnik-Habrink P, Schütz S, Redlich C, Win T, Philipp R, Kaminski K (2007) Erarbeitung und Validierung von Verfahren zur Bestimmung von polychlorierten Biphenylen und polychlorierten Terphenylen in organischen Materialien. R&D project German Environmental Agency (UFOPLAN) 201 31 327.

LfU (Bayerische Landesanstalt fuer Umwelt) (2012) Gemeinsame Handlungsempfehlungen zum Umgang mit möglichen Bodenbelastungen im Umfeld von Stahlgitter-Strommasten im bayerischen Hoch- und Höchstspannungsnetz.

Liu, G.R., Zheng, M.H., Nie, Z.Q., Li, C., Zhang, B., Liu, W.B., Hu, J.C., 2011. Charactering the emission of polychlorinated naphthalenes from cement kiln. Organohal.Compd. 73, 62–65.

Liu GR, Zheng MH, Du B, Nie ZQ, Zhang B, Hu JC, Xiao K (2012c) Identification and characterization of atmospheric emission of polychlorinated naphthalenes from electric arc furnaces. Environ. Sci. Pollut. Res. 19, 3645–3650.

Liu GR, Zheng MH, Du B, Nie ZQ, Zhang B, Liu WB, Li C, Hu JC (2012d) Atmospheric emission of polychlorinated naphthalenes from iron ore sintering processes. Chemosphere 89, 467–472.

Liu GR, Zheng MH, Lv P, Liu WB, Wang CZ, Zhang B, Xiao K (2010) Estimation and characterization of polychlorinated naphthalene emission from coking industries. Environ. Sci. Technol. 44, 8156–8161.

Liu G, Cai Z, Zheng M (2014) Sources of unintentionally produced polychlorinated naphthalenes. Chemosphere 94, 1-12.

Lyman WJ (1982) Chapter 4 Solubility in water. In Handbook on Chemical Property Estimation Methods, Environmental Behavior of Organic Compounds. Lyman WJ, Reehl WF, Rosenblatt DH, Editors, McGraw Hill, New York.

Lysychenko G, Weber R, Gertsiuk M, Kovach V, Krasnova I (2015) Hexachlorobenzene waste deposits at Kalush city (Ukraine) – Threat to Western Ukraine and transboundary water bodies and remediation efforts. Environ Sci Pollut Res Int. 22, 14391-14404.

Minnesota Pollution Control Agency (2011) Sandblasting and Other Air-based Blasting. Guidance for generators of blasting waste.

Mueller M (2017) personal communication, 15.01.2017.

Mumma CE, Lawless EW (1975) Survey of Industrial Processing Data: Task I - Hexachlorobenzene and Hexachlorobutadiene Pollution from Chlorocarbon Processing. Midwest Research Institute prepared for US Environmental Protection Agency. June 1975. Available online at National Service Center for Environmental Publications (NSCEP).

NICNAS (National Industrial Chemical Notification and Assessm. Scheme) (2002) Polychlorinated Naphthalenes.

Nie Z, Zheng M, Liu W, Zhang B, Liu G, Su G, Lv P, Xiao K (2011) Estimation and characterization of PCDD/Fs, dl-PCBs, PCNs, HxCBz and PeCBz emissions from magnesium metallurgy facilities in China. Chemosphere 85(11), 1707-1712.

Nie ZQ, Liu GR, Liu WB, Zhang B, Zheng MH, (2012a) Characterization and quantification of unintentional POP emissions from primary and secondary copper metallurgical processes in China. Atmos. Environ. 57, 109–115.

Nie ZQ, Zheng MH, Liu GR, Liu WB, Lv P, Zhang B, Su GJ, Gao LR, Xiao K (2012b) A preliminary investigation of unintentional POP emissions from thermal wire reclamation at industrial scrap metal recycling parks in China. J. Hazard. Mater. 215, 259–265.

Noma Y, Yamamoto T, Sakai S (2004) Congener-specific composition of polychlorinated naphthalenes, coplanar PCBs, dibenzo-p-dioxins, and dibenzofurans in the Halowax series, Environ. Sci. Technol. 38, 1675-1680.

Noma Y, Giraud R, Sakai S (2004) Polychlorinated Naphthalenes (PCNs) behavior in the thermal destruction process of waste containing PCNs, Organohalogen Compound- Volume 66, 1018-1025.

Odabasi M, Dumanoglu Y, Kara M, Altiok H, Elbir T, Bayram A (2017) Polychlorinated naphthalene (PCN) emissions from scrap processing steel plants with electric-arc furnaces. Sci Total Environ.574, 1305-1312.

Opperhuizen A, Van der Volde EW, Gobas F A P C, Liem D A K, Van Der Steen J M D (1985) Relationship between bioconcentration in fish and steric factors of hydrophobic chemicals. Chemosphere 14, 1871–1896.

Opperhuizen A, Van der Volde EW, Gobas FAPC, Liem DAK, Van Der Steen JMD (1985) Relationship between bioconcentration in fish and steric factors of hydrophobic chemicals. Chemosphere 14, 1871–1896

Opperhuizen A (1986) Bioconcentration of hydrophobic chemicals in fish. ASTM special technical publication, 921, 305–315.

Pan X, Tang J, Chen Y, Li J, Zhang G (2011) Polychlorinated naphthalenes (PCNs) in riverine and marine sediments of the Laizhou Bay area, North China. Environmental Pollution 159, 3515-3521.

PCB Elimination Network (2010) PEN Magazine, Issue "Inventories of PCBs – The Place to Start". chm.pops.int/Implementation/PCBs/PEN/PENmagazine/tabid/738/Default.aspx

PCB Elimination Network (2014) PCB Open Application - Identification and Environmentally Sound Management.

Potrykus A, Milunov M, Weißenbacher J (2015) Identification of potentially POP-containing Wastes and Recyclates – Derivation of Limit Values. Report No. (UBA-FB) 002097/E.

Popp W, Norpoth K, Vahrenholz C, Hamm S, Balfanz E, Theisen J (1997) Polychlorinated naphthalene exposures and liver function changes. American journal of industrial medicine, 32(4), 413–416.

Priha E, Hellman S, Sorvari J (2005) PCB contamination from polysulphide sealants in residential areas-exposure and risk assessment. Chemosphere 59, 537-543.

Puzyn T, Falandysz J (2007) QSPR Modelling of Partition Coefficients and Henry's Law Constants for 75 Chloronaphthalene Congeners by Means of Six Chemometric Approaches—A Comparative Study, J. Phys. Chem. 36, No. 1.

Puzyn T, Mostrag A, Falandysz J, Kholod Y, Leszczynski J (2009) Predicting water solubility of congeners: chloronaphthalenes--a case study. J Hazard Mater. 2009 Oct 30; 170(2-3):1014-22.

Redfield A C, Hutchins L W, Deevy E S, Ayers J C, Turner H J, Laidlaw F B (1952) Marine fouling and its prevention. Preoared for Bureau of Ships Navy Department. United States Naval Institute Annapolis, Maryland.

Russi M (2016) PCB-Werte im Spöl mehrfach überhöht. Bündner Tagblatt. Freitag 23. December 2016.

Sakurai T, Weber R, Ueno S, Nishino J, Tanaka M (2003) Relevance of Coplanar-PCBs for TEQ Emission of Fluidized Bed Incineration and Impact of Emission Control Devices. Chemosphere 53, 619-625.

Santillo D, Johnston P (2004) An overview of potential ongoing sources of polychlorinated naphthalenes (PCNs) to the marine environment of the North East Atlantic (OSPAR) area, Greenpeace Research Laboratories, Technical Note 04/2004. http://www.greenpeace.to/publications/GRL_TN_04_2004.pdf

Schuhmacher M, Nadal M, Domingo JL (2004) Levels of PCDD/Fs, PCBs, and PCNs in soils and vegetation in an area with chemical and petrochemical industries. Environ Sci Technol. 38(7), 1960-9.

Secretariat of the Stockholm Convention (2012a) Possible producers/suppliers of listed POPs. July 2012.

Secretariat of the Stockholm Convention (2012b) Analytical POPs standard producers/suppliers. July 2012.

Takasuga T, Inoue T, Ohi E, Kumar KS (2004) Formation of Polychlorinated Naphthalenes, Dibenzo-p-Dioxins, Dibenzo-furans, Biphenyls, and Organochlorine Pesticides in Thermal Processes and Their Occurrence in Ambient Air. Arch. Environ. Contam. Toxicol. 46, 419–431.

Takasuga T, Nakano T, Shibata Y (2012a) Unintentional POPs (PCBs, PCBz, PCNs) contamination in articles containing chlorinated paraffins and related impacted chlorinated paraffin products. Organohalogen Compounds 74, 1437-1440.

Takasuga T, Nakano T, Shibata Y (2012b) Unintentional POPs (PCBs, PCBz, PCNs) contamination in articles containing chlorinated paraffins and related impacted chlorinated paraffin products. Presentation, Dioxin 2012, 26-31. August, Cairns/Australien.

Taniyasu S, Kannan K, Holoubek I, Ansorgova A, Horii Y, Hanari N, Yamashita N, Aldous KM (2003) Isomer-specific analysis of chlorinated biphenyls, naphthalenes and dibenzofurans in Delor: polychlorinated biphenyl preparations from the former Czechoslovakia, Environmental Pollution 126 (2003) 169–178.

Torres JPM, Leite C, Krauss T, Weber R (2013) Landfill mining from a deposit of the chlorine/ organochlorine industry as source of dioxin contamination of animal feed and assessment of the responsible processes. Env Sci Pollut Res. 20, 1958-1965.

Turrio-Baldassarri L, Abate V, Alivernini S, Battistelli CL, Carasi S, Casella M, Iacovella N, Iamiceli AL, Indelicato A, Scarcella C, La Rocca C (2007) A study on PCB, PCDD/PCDF industrial contamination in a mixed urban-agricultural area significantly affecting the food chain and the human exposure. Part I: soil and feed. Chemosphere 67(9), 1822-1830.

Turrio-Baldassarri L, Abate V, Battistelli CL, Carasi S, Casella M, Iacovella N, Indelicato A, La Rocca C, Scarcella C, Alivernini S. (2008) PCDD/F and PCB in human serum of differently exposed population groups of an Italian city. Chemosphere 73, 228-234.

Turrio-Baldassarri L, Alivernini S, Carasi S, Casella M, Fuselli S, Iacovella N, Iamiceli AL, La Rocca C, Scarcella C, Battistelli CL (2009) PCB, PCDD and PCDF contamination of food of animal origin as the effect of soil pollution and the cause of human exposure in Brescia. Chemosphere. 76(2), 278-285.

UNECE (2007) Exploration of Management Options for PCN.

UNEP (1999) Guidelines for the identification of PCBs and materials containing PCBs. www.chem.unep.chorg/publications.

UNEP (2008) Guidelines on best available techniques and provisional guidance on best environmental practices relevant to Article 5 and Annex C of the Stockholm Convention on Persistent Organic Pollutants.

UNEP (2012) Risk profile on chlorinated naphthalenes. Addendum Report of the Persistent Organic Pollutants Review Committee on the work of its eighth meeting. UNEP/POPS/POPRC.8/16/Add.1

UNEP (2012b) Guidance for the control of the import and export of POPs. Draft July 2012.

UNEP (2013) Draft risk management evaluation: chlorinated naphthalenes. UNEP/POPS/POPRC.9/4

UNEP (2013b) Toolkit for Identification and Quantification of Releases of Dioxins, Furans and Other Unintentional POPs under Article 5 of the Stockholm Convention on Persistent Organic Pollutants. http://toolkit.pops.int/

UNEP (2015a) Report of the Conference of the Parties to the Stockholm Convention on Persistent Organic Pollutants on the work of its seventh meeting. SC-7/14: Listing of polychlorinated naphthalenes. UNEP/POPS/COP.7/36.

UNEP (2015b) Formation and release of unintentional POPs from production processes for pesticides and industrial chemicals: Review of new information for reducing or preventing releases and related information gaps. UNEP/POPS/TOOLKIT/BATBEP/2015/2

UNEP. (2015c). Methodological guide for the development of inventories of hazardous wastes and other wastes under the Basel Convention

UNEP (2017a) General technical guidelines on the environmentally sound management of wastes consisting of, containing or contaminated with persistent organic pollutants. UNEP/CHW.13/6/Add.1.

UNEP (2017b) Technical guidelines on the environmentally sound management of wastes consisting of, containing or contaminated with polychlorinated biphenyls, polychlorinated terphenyls, polychlorinated naphthalenes or polybrominated biphenyls including hexabromobiphenyl. UNEP/CHW.13/6/Add.4.

UNEP (2017c) Guidance on Sampling, Screening and Analysis of Persistent Organic Pollutants in Products and Articles. Draft. INF Document COP8.

UNEP (2017d) Guidance for the inventory of Hexachlorobutadiene (HCBD). Draft. INF Document COP8.

UNIDO (2010) Persistent Organic Pollutants: Contaminated Site Investigation and Management Toolkit. http://www.unido.org/fileadmin/user_media/Services/Environmental_Management/Stockholm_Convention/POPs/toolkit/Contaminated%20site.pdf UN Secretary General (2015) C.N.681.2015.TREATIES-XXVII.15 (Depositary Notification) Stockholm Convention on persistent organic pollutants, STOCKHOLM, 22 MAY 2001, Amendments to Annex A and C.

US Ministry of Agriculture (1954) Hyperkeratosis (X-Disease) of Cattle. Leaflet No. 355. Prepared by the Agricultural Research Service. Washington D.C. March 1954.

USEPA (2000) A guide for Ship scrappers – tips for regulatory compliance.

USEPA (2013) Technical Guidance for Determining the Presence of Polychlorinated Biphenyls (PCBs) at Regulated Concentrations on Vessels (Ships) to be Reflagged.

USEPA (2015) PCBs in Building Materials—Questions & Answers. July 28, 2015. https://www.epa.gov/sites/production/files/2016-

03/documents/pcbs in building materials questions and answers.pdf access 20.11.2016.

USEPA (2016) EPA Superfund Program: Anniston PCB Site (Monsanto Co), Anniston, Al https://cumulis.epa.gov/supercpad/cursites/csitinfo.cfm?id=0400123 access 15.11.2016.

Van Bavel B, Rappe C, Hartonen K, Riekkola ML (1999) Pressurised hot water/steam extraction of polychlorinated dibenzofurans and naphthalenes from industrial soil. Analyst, 124, 1351-1354.

Van de Plassche E, Schwegler A (2002) Polychlorinated Naphthalenes, Royal Haskoning, The Netherlands, Ministry of VROM/DGM, August 2002.

Van den Berg, Birnbaum L S, Denison M, De Vito M, Farland W, Feeley M, Fiedler H, Hakansson H, Hanberg A, Haws L, Rose M, Safe S, Schrenk D, Tohyama C, Tritscher A, Tuomisto J, Tysklind M, Walker N, Peterson R E (2006) The 2005 World Health Organization re-evaluation of human and mammalian toxic equivalency factors for dioxins and dioxin-like compounds. Toxicological Sciences, 93, 223-241. http://www.ncbi.nlm.nih.gov/pmc/articles/PMC2290740/.

Van den Berg, Denison M S, Birnbaum L S, DeVito M J, Fiedler H, Falandysz J, Rose M, Schrenk D, Safe S, Tohyama C, Tritscher A, Tysklind M, Peterson R E (2013) Polybrominated dibenzo-p-dioxins, dibenzofurans, and biphenyls: Inclusion in the toxicity equivalency factor concept for dioxin-like compounds. Toxicological Sciences 133, 197-208.

Vijgen J, Abhilash PC, Li Y-F, Lal R, Forter M, Torres J, Singh N, Yunus M, Tian C, Schäffer A, Weber R (2011) HCH as new Stockholm Convention POPs – a global perspective on the management of Lindane and its waste isomers. Env Sci Pollut Res. 18, 152-162.

Wagner U, Schneider E, Watson A, Weber R (2014) Management of PCBs from Open and Closed Applications - Case Study Switzerland. GIZ Global Chemicals Waste Information Platform http://www.global-chemicals-waste-

platform.net/fileadmin/files/doc/Management_of_PCBs_Case_Study_Switzerland.pdf

Weber R, lino F, Imagawa T, Takeuchi M, Sakurai T, Sadakata M (2001) Formation of PCDF, PCDD, PCB, and PCN in de novo synthesis from PAH: mechanistic aspects and correlation to fluidized bed incinerators. Chemosphere. 44(6), 1429-1438.

Weber R, Gaus C, Tysklind M, Johnston P, Forter M, Hollert H, Heinisch H, Holoubek I, Lloyd-Smith M, Masunaga S, Moccarelli P, Santillo D, Seike N, Symons R, Torres JPM, Verta M, Varbelow G, Vijgen J, Watson A, Costner P, Wölz J, Wycisk P, Zennegg M. (2008) Dioxin- and POP-contaminated sites—contemporary and future relevance and challenges. Env Sci Pollut Res 15, 363-393.

Weber R, Watson A, Forter M, Oliaei F (2011) Persistent Organic Pollutants and Landfills - A Review of Past Experiences and Future Challenges. Waste Management & Research 29 (1) 107-121.

Weber R, Hollert H, Kamphues J, Ballschmiter K, Blepp M, Herold C (2015) Analyse und Trendabschätzung der Belastung der Umwelt und von Lebensmitteln mit ausgewählten POPs und Erweiterung des Datenbestandes der POP-Dioxin-Datenbank des Bundes und der Länder mit dem Ziel pfadbezogener Ursachenaufklärung. R&D report for German EPA (UBA), FKZ 371265407/01. https://www.umweltbundesamt.de/sites/default/files/medien/378/publikationen/doku_114_2015_analyse_un d_trendabschaetzung_der_belastung_6.pdf

Weistrand C, Lundén Å, Norén K (1992) Leakage of polychlorinated biphenyls and naphthalenes from electronic equipment in a laboratory. Chemosphere 24, 1197-1206.

Wimmerová S, Watson A, Drobná B, Šovčíková E, Weber R, Lancz K, Patayová H, Jurečková D, Jusko TA, Murínová L, Hertz-Picciotto I, Trnovec T (2015) The spatial distribution of human exposure to PCBs around a former production site in Slovakia. Environ Sci Pollut Res Int. 22, 14405-14415.

Yamamoto T, Noma Y, Hirai Y, Nose K, Sakai S (2005) Congener-specific analysis of Polychlorinated Naphthalenes in the waste samples. Organohalogen Compounds 67, 708-711. http://www.dioxin20xx.org/pdfs/2005/05-453.pdf. Access 23.11.2016.

Yamamoto T, Noma Y, Sakai S (2016) Thermal destruction of wastes containing polychlorinated naphthalenes in an industrial waste incinerator. Environ Sci Pollut Res DOI 10.1007/s11356-016-7100-8.

Yamashita N, Kannan K, Imagawa T, Miyazaki A, Giesy J P (2000) Concentrations and Profiles of Polychlorinated Naphthalene Congeners in Eighteen Technical Polychlorinated Biphenyl Preparations. Environ. Sci. Technol. 34, 4236-4241.

Yamashita N, Taniyasu S, Hanari N, Falandysz J (2003) Polychlorinated naphthalene contamination of some recently manufactured industrial products and commercial goods in Japan. J Environ Sci Health A 38:1745–1759.

Zhang H, Xiao K1, Liu J, Wang T, Liu G, Wang Y, Jiang G (2014) Polychlorinated naphthalenes in sewage sludge from wastewater treatment plants in China. Sci Total Environ. 490, 555-560.

Zhang L, Yang W, Zhang L, Lib X (2015) Highly chlorinated unintentionally produced persistent organic pollutants generated during the methanol-based production of chlorinated methanes: a case study in China. Chemosphere 133, 1–5.

Zennegg M, Schmid, P, Kuchen, A, Beer, M, Tamborini, L, Beckmann, M, Arpagaus, S, Caduff A, Lanfranchi M (2014), High PCB contamination detected in cattle from extensive farming in Switzerland. Organohalogen Compounds 76, 118-121.

ANNEX 1. QUESTIONNAIRE for compiling information on the current and former production of polychlorinated naphthalenes (PCNs)

1) Background information

In May 2015, the Conference of the Parties (COP) amended the Stockholm Convention on persistent organic pollutants (POPs) to add polychlorinated naphthalenes (PCNs) to Annex C and Annex A of the Convention, with specific exemption for production and use of PCN as intermediate for the production of polyfluorinated naphthalenes (PFNs), as provided in Annex A of the Convention (decision SC-7/14; United Nations 2015).

The listing includes dichlorinated naphthalenes, trichlorinated naphthalenes, tetrachlorinated naphthalenes, pentachlorinated naphthalenes, hexachlorinated naphthalenes, heptachlorinated naphthalenes, octachlorinated naphthalenes. Therefore monochloronaphthalene (Mono-CNs) can be produced and used².

Pursuant to paragraph 4 of Article 21 of the Convention, the amendment was communicated by the depositary to all Parties and on 15 December 2015, one year after notification, the amendment listing PCNs in Annexes A and C to the Stockholm Convention enter into force for most Parties³.

Like all POPs, these chemicals possess toxic properties, resist degradation, and accumulate in the environment and bioaccumulates including contamination of humans.

Parties to the Convention have to meet the obligations under the Convention leading to the elimination of PCNs for the production and use and countries have to manage former articles and products.

2) Aim of the questionnaire

In principle, this questionnaire is aimed at gathering information on the former and current production of PCNs. This information will be very valuable in order to assess the current situation and will constitute the basis for the country to propose further actions for PCN elimination to be included within the update of the National Implementation Plan of the country.

1. Name and address of industry:

Name of industry/company or institution	Address

¹ Each Party to the Convention needs to submit a notification on its intention to use for the time-limited specific exemption (5 year starting with December 2016, after which Parties need to switch to alternatives to PCNs) for production and use of PCN as intermediate for the production of polyfluorinated naphthalenes, as provided in Annex A of the Convention.

² Mono-CN containing listed PCNs might also be restricted from use depending on the total POPs concentration.

³ Amendments shall not enter into force for those Parties that have submitted a **notification** pursuant to the provisions of paragraph 3(b) of Article 22 of the Stockholm Convention. Also, in accordance with paragraph 4 of article 22, the amendment will not enter into force with respect to any Party that has made a **declaration** regarding the amendment to the Annexes in accordance with paragraph 4 of Article 25. Such Parties shall deposit their instruments of ratification regarding the amendment, in which case the amendment shall enter into force for the Party on the ninetieth (90) day after the date of deposit with the Depositary.

0112111 01 01 001 1	0/11/11/12/					
2. Type of com	npany or in	dustry				
□Current produ	ction					
∃Historic produ	ction					
3. If you are continuing PC			roducing PC	Ns, please s	pecify below	the reasons for
As intermedia	te for the p	roduction	of polyfluorin	ated naphthale	nes (PFNs)	
∍For o ıse	ther	purpos		Please	specify	for wh
n case you pr PFNs?	oduce PC	Ns for P	FN productio	n: Are there a	lternatives ava	ilable to produc
I. Former and PCNs mixtures (please specify homologue	current pr				Total volume (tonnes) traded at national	
composition as			,		level	

If possible provide detailed information on the former yearly production (can be provided in a separate sheet).

If information on t	the respective furt	ther uses are know	'n	
5. (Former) Was	te management (of production res	idues	
⊐Recycling in the	following process	ses:		
□Incineration (nai facility):				
⊐Open burning (location)				
□Landfilling (nam				
6. Possible cont	amination from t	the (former) produ PCN inventory g	uction of PCNs	
Location	Type of contamination	Type of activity at the location	Have the site been investigated?	Levels of PCNs, and other POPs (if available)
At production site				
Around production site				
At associated landfills				
7. Further Rema				
8. Information o	n respondent			
Name				
Department				
Position				
Telephone				
Mobile Phone				
Email Address				
Signature				
Date				

ANNEX 2. QUESTIONNAIRE for compiling information on the former use of polychlorinated naphthalenes (PCNs) and polychlorinated biphenyls (PCBs) in open applications

1) Background information

In May 2015, the Conference of the Parties (COP) amended the Stockholm Convention on persistent organic pollutants (POPs) to add polychlorinated naphthalenes¹ (PCNs) to Annex A, with specific exemption and Annex C of the Convention (decision SC-7/14; United Nations 2015). Pursuant to paragraph 4 of Article 21 of the Convention, the amendment was communicated by the depositary to all Parties and on 15 December 2015, the amendment listing PCNs in Annexes A and C to the Stockholm Convention entered into force for most Parties.

Polychlorinated biphenyls (PCBs) are also listed in the Stockholm Convention and have been used in similar ways as PCNs in open applications. Therefore both POPs groups are addressed in this questionnaire. Where appropriate information on other POPs can also be gathered with this questionnaire.

Like all POPs, these chemicals possess toxic properties, resist degradation, accumulate in the environment and bioaccumulates including contamination of humans.

Parties to the Convention have to meet the obligations under the Convention leading to the elimination of PCNs and PCBs for the production and use and countries have to manage former articles and products.

2) Aim of the questionnaire

In principle, this questionnaire is aimed at gathering information on the former use of PCNs and PCBs in the following products (open applications), namely:

- Cables/cable ²;
- Paints³;
- Sealants/caulks and putty4;
- Chloroprene rubber;
- Wood preservatives⁵.

As for the above mentioned applications sometimes other POPs were used, when gathering the relevant information on PCNs and PCBs, information on the other POPs can also be compiled.

This information will be very valuable in order to assess the current situation and will constitute the basis for the country to propose further actions for PCNs elimination to be included within the update of the National Implementation Plan of the country.

A. Former use of PCNs and PCBs in cables (as flame retardant, plasticiser and impreganation)

1. Name and address of industry:

Name of industry/company or	Address
institution	

¹ Including dichlorinated naphthalenes, trichlorinated naphthalenes, tetrachlorinated naphthalenes, pentachlorinated naphthalenes, hexachlorinated naphthalenes, heptachlorinated naphthalenes, octachlorinated naphthalene.

² Other POPs like PCBs and PBDEs have been used as flame retardants in cables.

³ Paints were also a major open application for PCBs until the 1970s/1980s (Jartun et al. 2009; Wagner et al. 2014).

Sealants/caulks in buildings/construction has been a major open application (USEPA 2015; Wagner

et al. 2014) for PCBs. ⁵ In addition to PCNs, other POPs have been used in wood treatment such as pentachlorophenol (PCP and PCPNa), endosulfan, hexachlorocyclohexane/lindane and mirex.

								1	
□ Producti	on of:	y or industr	_	acket	□ Ca	able sheaths			
□ Recyclir □ Elec	ig of: ctrical cabl	es□PVC □	□Lead ja	acket	□ Ca	able sheaths			
3. Former	use of Po			CBs in	pro	duction of cal	bles		
Production	on of cable	PCN Conten t (%)	PBDE Conte t (%)	n con t (%	ten	Years of production (from and until)	PCN (ton	al volume of Is/PCBs/PBDEs nes) used in cable duction	
Electrica	PVC							t/t	
I cables	Lead iacket							t/t/t	
	Other cables							t/t	
Cable she	aths							t/t	
	scribe be	low what al						ts in cable produc	
5. Recycl PCBs	ing and e	end-of-life r	manage	ement	of ca	able possibly	conta	aining PCNs, PBDE	s or
□ Recyclin	g of cable	s 🗆 Thern	nal reco	very	□ Ca	able stripping	□ Extr	ruding and pelleting	
	minants su No	ich as PCNs	s, PBDE	s and F	PCBs	s considered in	the re	ecycling of cables?	
If yes, how	are PCN	s/PBDEs/PC	CBs elin	ninated	in re	cycling (please	e desc	ribe below)?	
Cables re	cvcled	PCNs, PBD	Es	Produc	ts m	ade from recyc	lina	Waste generated du	rina
(tonnes)	,	and PCBs present or absent and content (pp		(tonnes	s) d PCI	Ns, PBDEs and nt (ppm)		recycling (tonnes) Related PCNs, PBDI and PCBs content (p	Es .
	l I								

UNEP/POPS/COP.8/INF/19

6. Destruction and	disposal of cables	6		
□ Incineration (name	/address of facility	:	 	
□ Open burning (local	ation):		 	

B. Former use of PCNs and PCBs in paints and coatings (as plasticizer, flame retardant and anti-corrosion)

1. Name and address						
Name of industry/comp	any or institution	on	Address			
2. Type of company of Production of:	or industry:					
□ Chloroprene paints a						
□ PVC copolymer pair		(DI	1			
□ Other types of paints	s and coatings	s: (Please	describe	nere)		
3. Former use of PCN	Ns and PCBs	in produ	ction of p	aints and co	oatings	
Production of paints	Application areas of paints and coatings produced	PCN Content (%)	PCBs content (%)	Years of production (from and until)	Total volume of a) PCNs and of b) PCBs (tonnes) used in paints and coatings production	
Chloroprene paints and lacquers					a)t	
and lacquers					b)t	
PVC copolymer paints					a)t b)t	
011 1 1 1 1						
Other types of paints and coatings: (Please					a)t	
describe here)					b)t	
	agement of powing process address of faction):	production ses:	n residue	es		
1. Name and address						
Name of industry/comp	any or institution	on	Address			

Production of:

□ Sealants/caulks

□ Putty

2. Type of company or industry:

Production of sealants/caulks and putty	Application areas of sealants/caulks and putty produced	PCN Content (%)	PCBs content (%)	Years of production (from and until)	Total volume of a) PCNs and of b) PCBs (tonnes) used in sealants/caulks and putty production
Sealants/caulks					a)t
					b)t
Putty					a)t
					b)t
•	ger life, please o	describe	below wl	nat alternati	utty production to impar ve substances have yo
Alternative substantused:					
5. Former waste m	anagement of pro	oduction	residues		
□ Open burning (loc	ation):				

3. Former use of PCNs (and PCBs) in production of sealants/caulks and putty

D. Former use of PCNs (and PCBs) in chloroprene rubber

1. Name and address of Name of industry/company		ı	Address	
□Recycling of chloroprene	ne rubber for per belts for per rubber fro	orinters \Box m:	•	□ Shock absorbing materials
3. Former use of PCNs (
Production of chloroprene	PCN Content (%)	PCBs content (%)	Years of production (from and	Total volume of a) PCNs and of b) PCBs (tonnes) used in chloroprene rubber production
rubber	(70)	(70)	until)	omoroprono russor production
Rubber belts				a)t
				b)t
Rubber belts for printers				a)t
				b)t
Conveyer belts				a)t
				b)t
Shock absorbing materials				a)t
				b)t
	cribe belo	ow what oducts:	alternative flar	rdants in chloroprene rubb ne retardants and what oth
Other additives used:				
Incineration (name/addrOpen burning (location)	g processe ess of facil	es:ity):		
6. Recycling and end-of- Please describe below the				
 Are contaminants such as □ Yes □ No	PCNs and	I PCBs co	nsidered in the re	ecycling of chloroprene rubber?
How are PCNs/PCBs elim	ninated in re	ecycling (p	lease describe b	elow)?

UNEP/POPS/COP.8/INF/19

Chloroprene PCNs and PCBs rubber recycled present or		Products made from recycling (tonnes)	Waste generated during recycling (tonnes)
(tonnes)	(tonnes) absent and content (ppm)	Related PCNs and PCBs content (ppm)	Related PCNs and PCBs content (ppm)

7. Destruction and disposal of chloroprene rubber	
□ Incineration (name/address of facility):	
□ Open burning (location):	
□ Landfilling (name/address of site):	

I. Name and ad Name of industry						
	1 - 7 -			Address		
	wood prese preservative rood materia	ervatives es als reservativ			of PCNs, pentachi	
nd DCD Na\ a			rocycic			nd mirav
Active 9	% active ngredient	Trade names	Effec	tive against	Years produced (from	Amount produced (t)
Active % ingredient in			Effec		Years	Amount
Active % ngredient ii			Effec		Years produced (from	Amount
Active % ngredient iii			Effec		Years produced (from	Amount
Active 9, ngredient ii PCNs PCP or PCP-Na			Effec		Years produced (from	Amount
Active 9/ ingredient ii PCNs PCP or PCP-Na Endosulfan HCH			Effec		Years produced (from	Amount
Active 9, ingredient ii PCNs PCP or PCP-Na Endosulfan HCH Lindane			Effec		Years produced (from	Amount
Active 9, ingredient ii PCNs PCP or PCP-Na Endosulfan HCH Lindane DDT			Effec		Years produced (from	Amount
Active 9, ingredient ii PCNs PCP or PCP-Na Endosulfan HCH Lindane DDT Dieldrin			Effec		Years produced (from	Amount
ingredient			Effec		Years produced (from	Amount
Active 9, ingredient ii PCNs PCP or PCP-Na Endosulfan HCH Lindane DDT Dieldrin			Effec		Years produced (from	Amount

5. Former use of wood preservative containing PCNs, pentachlorophenol (PCP and PCP-Na), endosulfan, hexachlorocyclohexane/lindane, DDT, dieldrin and mirex

Active ingredient	Amount used	Purpose of using individual active POP ingredients in wood preservatives	Type of treated wood (construction, windows, electricity poles, etc.)	Years used (from & until)
PCNs				
PCP or PCP-				
Na				
DDT				
Lindane				
HCH				
Dieldrin				
Mirex				
Endosulfan				
Others 1:				
Others 2:				

Others 2:						
(PCNs, PCP/PC Please describe	P-Na, endosul below the prod	fan, HCH/ ucts manu	t of waste woo Lindane, DDT, of Ifactured from red Na, endosulfan, H	lieldrin, mire cycling of wa	ex) ste wood conta	ining
			POPs (PCNs, Podered in the recy			. □ No
How are organomirex) eliminated			CP/PCP-Na, endocribe below)?	sulfan, HCH	I/Lindane, DDT,	dieldrin,
Waste wood	Organochlorin	ne POPs	Products made	rom	Waste generat	ted during
recycled (tonnes)	(PCNs, PCP/PC endosulfan, HCH/Lindane, dieldrin, mirex or absent and (ppm)	CP-Na, DDT, a) present	recycling (tonne Related organod POPs (PCNs, PO endosulfan, HCH DDT, dieldrin, m content (ppm)	hlorine P/PCP-Na, I/Lindane,	recycling (toni Related organd POPs (PCNs, F endosulfan, Ho DDT, dieldrin, content (ppm)	nes) ochlorine PCP/PCP-Na, CH/Lindane, mirex)
endosulfan, HC Incineration (n facility): Open burning (location):	H/Lindane, DD ame/address of	OT, dieldri f	ning organoch n, mirex)		•	P/PCP-Na,
□ Landfilling (nar						

F. Locations possibly contaminated from use and disposal of articles containing with PCNs and PCBs and PCP

(Please see chapter 9 of the PCNs inventory guidance)

Location/address	Type of contamination	Type of activity at the location	Have the site been investigated?	Levels of PCNs, PCBs and other (if available)

1. Further Remarks

2. Information on respondent

Name	
Department	
Position	
Telephone	
Mobile Phone	
Email Address	
Signature	
Date	

ANNEX 3. Inventory Form for PCB Equipment (transformers, capacitors, etc.)

The UNEP inventory form for PCB transformers, capacitors and other equipment can be used also for the inventory of PCNs (together with improving PCB inventory):

https://www.google.de/url?sa=t&rct=j&q=&esrc=s&source=web&cd=1&ved=0ahUKEwjWyuHEjr3RAhWLiSwKHey5BTMQFggcMAA&url=http%3A%2F%2Fchm.pops.int%2FPortals%2F0%2FRepository%2FPCB-general%2FUNEP-POPS-PCB-FORM-

INVENTORY.English.PDF&usg=AFQjCNEsTc9_t0CWlawPWHsKhlX9lC3dHA&sig2=KlO2M0lDfDbmzaZ6z _LKMQ&cad=rja